تم تحميل وعرض المادة من



موقع منهجي منصة تعليمية توفر كل ما يحتاجه المعلم والطالب من حلول الكتب الدراسية وشرح للدروس بأسلوب مبسط لكافة المراحل التعليمية وتوازيع المناهج وتحاضير وملخصات ونماذج اختبارات وأوراق عمل جاهزة للطباعة والتحميل بشكل مجاني

حمل تطبيق منهجي ليصلك كل جديد

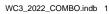




Yoko Matsuka and Glenn McDougall



وزارق التعطيم Ministry of Education 2022 - 1444



۲



We Can! Student's Book 3

We Can! Copyright © 2009 by McGraw-Hill Education Adaptation Copyright © 2023 by McGraw-Hill Education (UK) Limited Published by arrangement with McGraw Hill LLC ALL RIGHTS RESERVED. NO PART OF THIS BOOK MAY BE REPRODUCED OR TRANSMITTED IN ANY

FORM OR BY ANY MEANS, ELECTRONIC OR MECHANICAL, INCLUDING PHOTOCOPYING, RECORDING OR BY INFORMATION STORAGE AND RETRIEVAL SYSTEMS, WITHOUT PERMISSION IN WRITING FROM MCGRAW HILL.

ISBN: 9781398928206

Series consultant: Mayumi Tabuchi

Project manager: Judy MacDonald, Development editor: Steve Longworth, Editor: Anne Tseng Production manager: Alfonso Reyes, Designers: Peter Shaw and Kate Vandestadt

 \odot 2023. Exclusive rights by McGraw-Hill Education (UK) Limited for manufacture and export. This book cannot be re-exported from the country to which it is sold by McGraw-Hill Education (UK) Limited.

Photo Credits

SB: iii (t)©Tatweer Co. for Educational Services; 6 (tr)©Ken Karp/McGraw-Hill Education, (br)©Tetra Images/Alamy Stock Photo; 8 (15)©Tatweer Co. for Educational Services; 10 (tl)©Eric Isselee/Shutterstock, (tr)©U.S. Fish & Wildlife Service/Joel Garlich-Miller, (bl)©Pixtal/age fotostock, (bc)©Andrea Izzotti/ Shutterstock, (br)©Corbis/Alamy Stock Photo, (bkgd)©jamesteohart/Shutterstock; 11 (c)©leungchopan/Shutterstock; 13 (t)©lan Cartwright/Getty Images, (2)© Rafael Ben-Ari/Alamy Stock Photo, (3)©Kevin Schafer/Alamy Stock Photo, (4)©Rich Carey/Shutterstock, (5)©Comstock/Getty Images, (6)©Richard Carey, Alamy Stock Photo; 15 (tt)©ftvespots/Shutterstock, (tc)©FloridaStock/Shutterstock, (tr)©Digital Vision Ltd./SuperStock, (b)©Kuttelvaserva Stuchelova/ Shutterstock, (br)©McGraw-Hill Education; 18 (t)©Mikael Damkier/Shutterstock, (2)©FStop Images GmbH/Shutterstock, (3)©Comstock/SuperStock, (4)©Pirita/ Shutterstock, (5)©Ververidis Vasilis/Shutterstock, (6)©sergemi/Shutterstock, (7)©Joggie Botma/Alamy Stock Photo, (8)©svetlanasf/123RF, (9)©Salienkerveridis Vasilis/Shutterstock, (10)©DreamPictures/Jensen Walker/Blend Images LLC; **19** (t)©estherpoon/123RF, (tr)©VGstockstudio/Shutterstock, (10)©Lew Robertson/Flame/ Corbis/Getty Images, (cr)©fotandy/Shutterstock, (b)©Ingram Publishing/SuperStock; **20** (f)©NotarYES/Shutterstock, (2)©Galina Barskaya/123RF, (3)©Sam Edwards/Glow Images, (4)©imagestockdesign/Shutterstock, (5)©Lichtmeister/Shutterstock, (6)©Lukas Gojda/Shutterstock, (7)©Purestock/SuperStock, (8)© Image Source, all rights reserved., (9)©Solis Images/Shutterstock, (10)©Thirteen/Shutterstock, (11)©Comstock Images/Alamy, (12)©VGstockstudio/Shutterstock, (12)© (13)©Allrightimages/age fotostock, 22 (tt)©Roberto Caucino/Shutterstock, (tr)©photobac/123RF, (bt)©Stefan Schurr/Shutterstock, (br)©Alexandra Lande/ Shutterstock; 23 (tr)©Gary C. Tognoni/Shutterstock; 24 (tl)©McGraw-Hill Education; 25 (t)©pukach/Shutterstock, (2)©Juniors Bildarchiv/Alamy Stock Photo, (3) McGraw-Hill Education/Mark Dierker, (4) (c) Ingram Publishing/AGE Fotostock; 27 (tr) timguo/Shutterstock, (br) eregy Novikov/Shutterstock; 29 (tr)©Pixel-Shot/Shutterstock, (bl)©riekephoto/123RF, (br)©Cultura Motion/Shutterstock; 34 (tr)©Dimedrol68/Shutterstock; 41 (t)©Craig Lambert Photography/ (tr)@hxel-shotshutterstock, (b)@hxelphoto/123RF, (b)@Cultura Motion/shutterstock, **34** (tr)@Unideroite/Shutterstock, **41** (i)@Craig Lambert Photography/ Shutterstock, (2)@PhotoAlto sas/Alamy Stock Photo, (3)@NAN/Alamy Stock Photo, (4)@LAMB/Alamy Stock Photo, (5)@Science Photo Library/Alamy Stock Photo, (6)@Naluphoto/YAY Media AS/Alamy Stock Photo, **45** (tl)@Image Source/Jon Feingersh Photo, (tc)@Kaiskynet Studio/Shutterstock, (tr)@Carlos Santa Maria/carlosphotos/123RF, (b)@acceptphoto/123RF, (bc)@Fancy Collection/SuperStock, (br)@Spiroview Inc/Shutterstock; **52** (t-b)@Tatweer Co. for Educational Services, (2)@krsmanovic/Shutterstock, (3)@Kuznetsov Alexey/Shutterstock, (4)@Master1305/Shutterstock, (5)@PR Image Factory/Shutterstock, (6)@Hi Brow Arabia/Alamy Stock Photo, (7)@Stock Vlad/Shutterstock, (8)@Tatweer Co. for Educational Services; **54** (t)@Hans Geel/Shutterstock, (10)@Alexander Raths/Shutterstock; **56** (I-r, t-b)@De Visu/Shutterstock, (2)@Crystal Eye Studio/Shutterstock, (3)@prykhodov/123RF, (4)@Sergey Novikov/Shutterstock, (5)@wandee007/123RF, (6)@William Berry/Shutterstock, (7)@prochasson frederic/Shutterstock; **60** (I-r, t-b)@Lucky Business/Shutterstock, (2)@Alizada Studios/ Shutterstock, (3)©Benjamin B/Shutterstock, (4)©Rob Hainer/Shutterstock, (5)©Ruta Production/Shutterstock, (6)©PongMoji/Shutterstock, (7)©GenOMart Shutterstock, (8) Sergio33/Shutterstock, (9) ronstik/Shutterstock, (10) Hi Brow Arabia/Alamy Stock Photo; 62 (t-b) Kutlayev Dmitry/Shutterstock, (2) Jon Schulte/Shutterstock, (3)©Zhax/Shutterstock, (4)©Thitiwat.Day/Shutterstock; **63** (t-b)©London Live/Shutterstock, (2)©DUSAN ZIDAR/Shutterstock, (3)©etorres/ Shutterstock; **64** (t-b)©Tatweer Co. for Educational Services, (2)©Kite_rin/Shutterstock, (3)©Kletr/Shutterstock, (4)©Zurijeta/Shutterstock, (5)©Hi Brow Arabia/ Alamy Stock Photo; **65** (cr)©alsanger abdullah H/Shutterstock; **70** (tr)©Tatweer Co. for Educational Services, (b)©Volodymyr Dvornyk/Shutterstock; **71** (tr)©Tatweer Co. for Educational Services, (b)©Xhutterstock; **72** (tr)©Tatweer Co. for Educational Services, (b)©Xhutterstock; **71** (tr)©Tatweer Co. for Educational Services, (b)©Xhutterstock; **73** (tr)©Tatweer Co. for Educational Services, (b)©Xhutterstock, (c)©Chalintra.B/Shutterstock, (c)©Chalintra.B/Shutterstoc Hassan/Shutterstock, (cr)©Tatweer Co. for Educational Services; 79 (t-b)©Africa Studio/Shutterstock, (2)©BestPhotoPlus/Shutterstock, (3)©VaLiza/Shutterstock, (4)@maxim ibragimov/Shutterstock; 80 (I-r, t-b)@Aleksandr Kurganov/Shutterstock, (2)@Iuliia Syrotina/Shutterstock, (3)@Anna Azimi/Shutterstock, (4)@blue-sea. cz/Shutterstock, (5)©bestfotostudio/123RF; 84 (I-r, t-b)©levgenii Meyer/Shutterstock, (2)©sommai damrongpanich/Shutterstock, (3)©Madlen/Shutterstock CZ/Shutterstock, (5)©besttofstudio/123kF; 84 (i-f, t-b)©levgenii Meyer/Shutterstock, (2)©Somma damrongpanicn/Shutterstock, (5)©Madien/Shutterstock, (4)©VIVIAN NG/Shutterstock, (5)©HSNphotography/Shutterstock, (2)©Calin stan/Shutterstock, (7)©MIGUEL G. SAAVEDRA/Shutterstock, (8)©LightField Studios/ Shutterstock, (9)©studiovin/Shutterstock, (10)©George Rudy/Shutterstock, (11)©Ivone Wierink/Shutterstock, (12)©Bildagentur Zoonar GmbH/Shutterstock; 88 (I-r, t-b)©Laborant/Shutterstock, (2)©Amith Nag/Shutterstock, (3)©stuar/Shutterstock, (4)©Aha-Soft/Shutterstock, (5)©kv naushad/Shutterstock, (6)©FamVeld/ Shutterstock, (7)©Volodymyr Burdiak/Shutterstock, (3)©Top Vector Studio/Shutterstock, (9)©Daniel_Santos/Shutterstock, (5)©Arcady/Shutterstock, (6)©Paul Brennan/Shutterstock, (7)©Designer things/Shutterstock, (8)@AveNa/Shutterstock, (9)@Walther S/Shutterstock, (10)@astudio/Shutterstock, (9)@Natterstock, (10)@astudio/Shutterstock, (9)@Natterstock, (10)@astudio/Shutterstock, (9)@Natterstock, (10)@astudio/Shutterstock, (9)@Natterstock, (10)@astudio/Shutterstock, (9)@Natterstock, (10)@astudio/Shutterstock, (9)@Natterstock, (2)@Chutterstock, (10)@astudio/Shutterstock, (9)@Natterstock, (2)@Chuterstock, (10)@astudio/Shutterstock, (9)@Natterstock, (10)@astudio/Shutterstock, (9)@Natterstock, (10)@Natterstock, (9)@QNatterstock, (10)@astudio/Shutterstock, (9)@Natterstock, (10)@Natterstock, (10)@Natterstock, (9)@Natterstock, (10)@Natterstock, (9)@Natterstock, (10)@Natterstock, (9)@Natterstock, (10)@Natterstock, (10)@Naterstock, (10)@Natterstock, (10)@Naterstock, (10)@Nat (6)@MikeDotta/Shutterstock; 94 (tr)@Digital Archive Japan/Alamy Stock Photo, (cr)@ZouZou//Shutterstock, (1)@Tatweer Co. for Educational Services, (2)@Ai825/ Shutterstock, (3)©LJSphotography/Alamy, (4)©NASA; 95 (t-b)©nontthepcool/Shutterstock, (2)©margouillat photo/Shutterstock, (3)©AlenKadr/Shutterstock, (4)©allamimages/Shutterstock, (5)©ANTHONY PAZ/Shutterstock; 96 (cr)©Surrphoto/Shutterstock, (br)©Olga Popova/Shutterstock; 99 (tl)©Tatweer Co. for Educational Services; 102 (3) McGraw-Hill Education; 111 (cr) Sergio Sergo/Shutterstock; 112 (I-r, t-b) CHOKCHAI POOMICHAIYA/Shutterstock, (2) Madrolly/ Shutterstock, (3) Tatweer Co. for Educational Services, (6) Calexander Demyanenko/Shutterstock, (8) CGlow Images/PunchStock; **113** (3) CLoop, AL (2) Multi-Shutterstock, (10) McGraw-Hill Education, (16) Eric Isselee/Shutterstock; **115** (1) Dmitry Naumov/Shutterstock; **116** (c) Daxiao Productions/Shutterstock; **119** (c) Tatweer Co. for Educational Services; **123** (4) McGraw-Hill Education; **128** (3) Veronchick_84/Shutterstock, (4) Top Vector Studio/Shutterstock.



Ministry of EdWWW, mheducation.com 2022 - 1444

Contents

Student's Book

۲







۲





وزارق التعطيم Ministry of Education 2022 – 1444

Term 1		
Unit 1	It's Nice to Meet You!	2
Unit 2	Sea Animals	10
Unit 3	Sports and Activities	18
Unit 4	Chores	26
Term 2		
Unit 5	Yesterday and Today	34
Unit 6	Jobs	42
Unit 7	Fun on the Weekend	50
Unit 8	Life's Ups and Downs	58
Term 3		
Unit 9	My School is Cool!	66
Unit 10	A Healthy Life	74
Unit 11	Hanging Out in Town	82
Unit 12	My Dream Vacation	90
Phonics Prac	tice	98
Picture Dictionary		122
Word Lists		130
Audio Track Lists		133
Objectives		135
Workbook		









۲

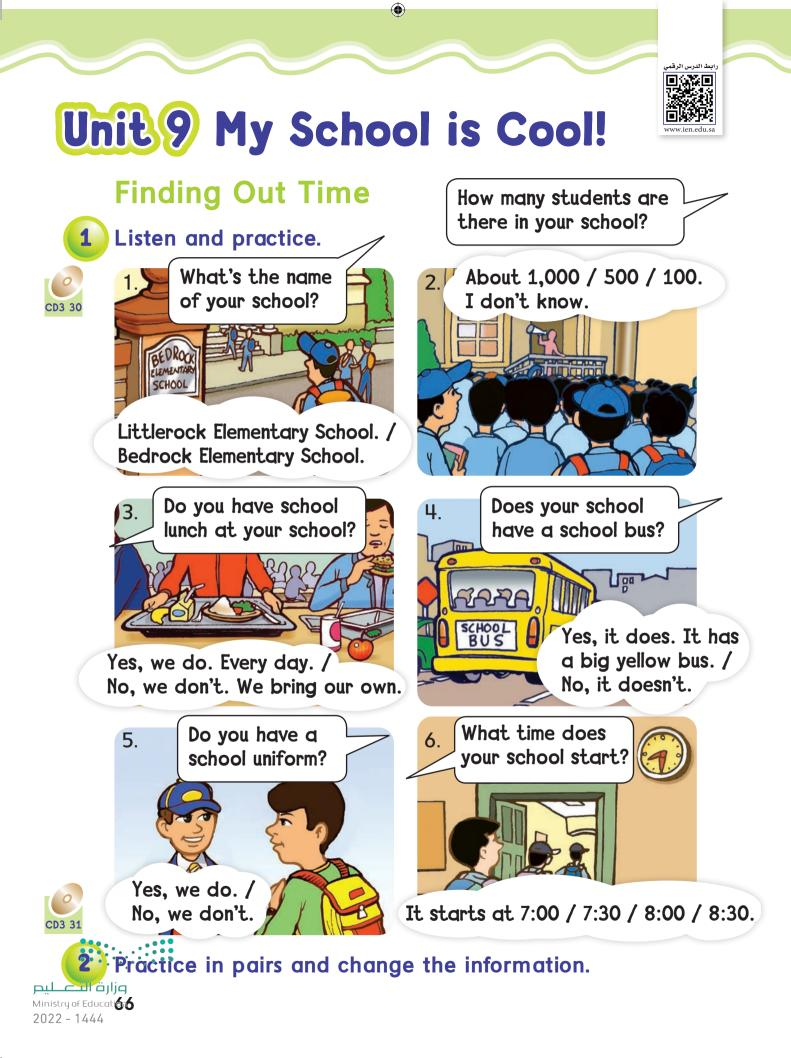






WC3_2022_COMBO.indb 3

4/4/22 6:43 PM



	- Challeng	e Time!		3
3 CD3 32	My School Can you fill in the bland about your school?	ks and then talk		
	Hi! Let me introduce my so The name of my school is	chool.	•	
		students in m		
		a sc a schoo		
	Our school starts at			۲
	Your school sounds of	Wow! That's a lot o	f students!	
	I Can • ask a friend three of school. write about my sch	questions about his or he nool and talk about it.	er GOAL 65	
ف التصليم الم Ministry of Educ 2022 - 1444	cation		67	Unit 9

۲

Grammar in Action



000

0

• •

0

0

٥.,

0000

Listen and chant Which + Present and Past Tense.

۲

1. Which subject **do** you **like** most this year?

This year I like math.

- Which subject did you like most last year?
 Last year I liked PE.
- Which grade are you in this year?
 This year I am in the 6th grade.
- 4. Which grade were you in last year? Last year I was in the 5th grade.____
- Which city do you live in?
 I live in Najran.
- 6. Which city **did** you and your parents **go** to last year?

Last year we went to Riyadh.

Ask a partner the questions and get the real answers.

Listen and practice. Then do it in pairs.

do - did are - were like - liked go - went

رارة التعليم Ministry of Educat **68** 2022 - 1444

CD3 3

 (\bullet)

CD3 37

۲

Challenge Time! -

Subject Race

Can you write and play Subject Race and beat a partner? Subject Race 1 (practice)

۲

language	science	math
social studies	\searrow	English
PE	art	history

Subject Race 2

I Can ...

- talk about my favorite subject this year and last year.
- say which grade I'm in this year and which
 grade I was in last year.

وزارق التعطيم Ministry of Education 2022 – 1444



GOAL 67

GOAL 68

Unit 9

Reading and Writing

Listen and read. Then chant.





 (\bullet)

Rana Had a Little Lamb

Rana had a little lamb. Its fleece was white as snow.

Everywhere that Rana **went**, The lamb **was** sure to go.

It **followed** her to school one day, Which **was** against the rules.

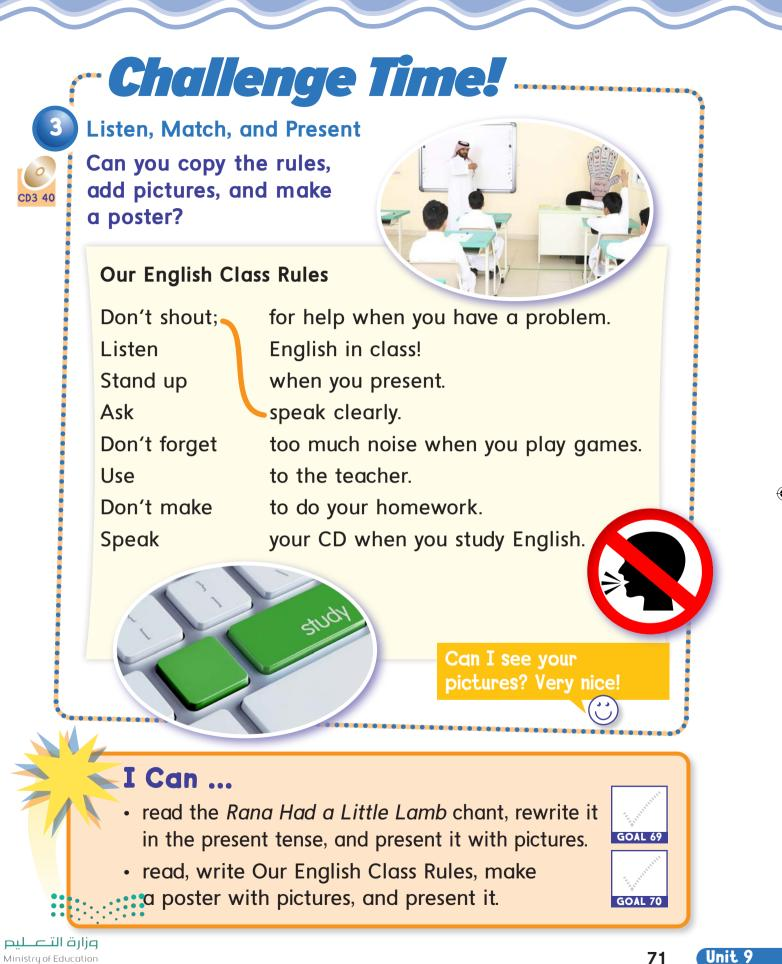
It **made** the children laugh and play, To see a lamb at school.



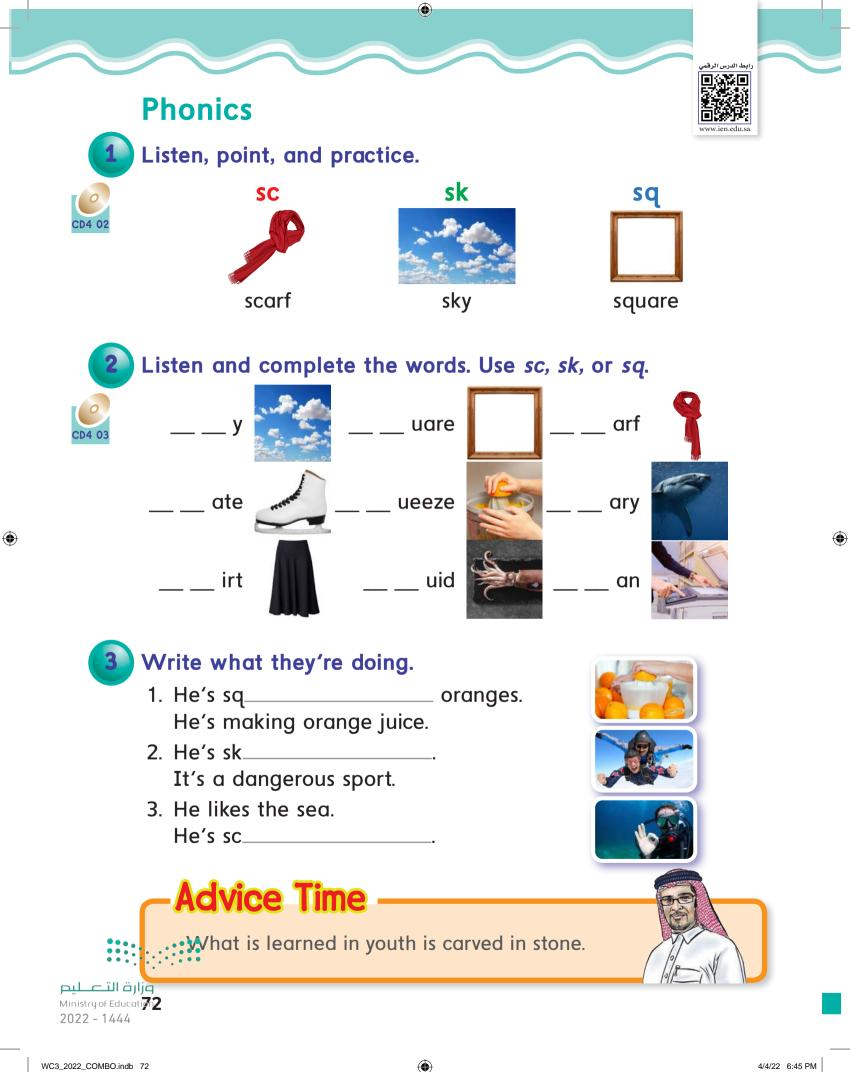
NO LAMBS!

2 Practice in pairs. Then change the verb tense and chant.
had was went was followed was made
37 indis is goes is follows is makes

وزارق التعليم Ministry of Educati 2022 – 1444



۲



4 0 CD4 04	An school My School Can you read and then write about your school? My School Can you read and then write about your school? Use photos or draw pictures. I live in a small town. I have a lot of friends and we all go to the same school. Our school is really cool! There are about 20 classrooms, a library, a big yard, and an art workshop. The principal's office and the teachers' lounge are on the ground floor. There are "smart classrooms" in our school with computers projectors and interactive boards!	
	<pre>computers, projectors, and interactive boards! We really like using our "smart classroom." Now write about your school. I live in (name of town)</pre>	
	 I Can say, read, and write words beginning with sc, sk, and sq. read about someone's school and write about GOAL 71 my own school. 	
میلے حتال Alinistry of Edi	قالم هو w go to pages 114, 115 73	Unit 9

P Ministry of Edu**Now go to pages 114, 115** 2022 - 1444

۲

۲



10

3

Unit 10 A Healthy Life

Finding Out Time



۲

What should you do to live a healthy life?

Good Things I Should Do

- 1. I should get up early.
- 2. I should drink a lot of water.
- 3. I should eat three meals a day.
- 4. I should brush my teeth well.
- 5. I should do some exercise.
- 6. I should go to bed early.

Bad Things I Shouldn't Do

- 7. I shouldn't eat too much junk food.
- 8. I shouldn't drink too much soda.
- 9. I shouldn't watch too much TV.
- 10. I shouldn't stay up late.
- 11. I shouldn't play too many computer games.
- 12. I shouldn't skip breakfast.

وزارة التعطيم Ministry of Educati**774** 2022 - 1444

CD4 05

 (\bullet)

11.



Healthy Life Test

2

 (\bullet)

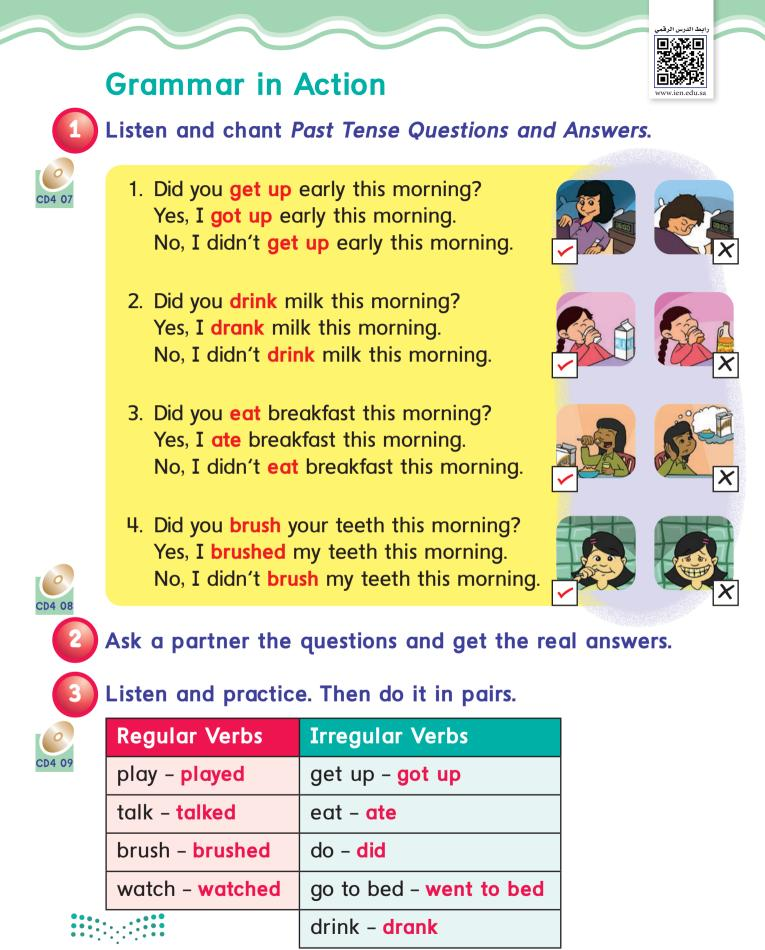
Can you say if you live a healthy life every day?

۲

- 1. Practice the frequency markers.
- 2. Do the questionnaire. Add up the total score.
- 3. Talk to a partner about your score.



 (\bullet)



 (\bullet)

رارة التعليم Ministry of Educati 2022 - 1444

 (\bullet)

Challenge Time! .

Verb Game

Can you write and play the Verb Game and beat a partner? Verb Game 1 (practice)

۲

drank	ate	brushed
did	stayed	played
followed	got	went

Verb Game 2

	Ī	
•		
•		
•		
	Look! Y	ou missed one. There!

I Can ...

- answer two past tense questions about what I did this morning.
- ask a partner or teacher two questions
 about what they did this morning.

وزارق التعطيم Ministry of Education 2022 - 1444 GOAL 75

GOAL 76

Reading and Writing

8.00

11.00



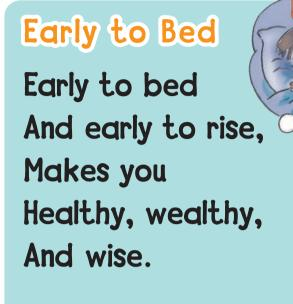
5.00

9.00



۲

Listen and read. Then chant.



Late to Bed Late to bed And late to rise, Makes you Sleepy, grumpy, And tired.

Practice in pairs. Person A says Early to Bed first, then Person B says Late to Bed. Then change.

رار التعليم Ministry of Educati 2022 - 1444

- Challenge Time! What's the matter?

Can you listen, read, and match with the pictures? Mime and practice in pairs.

I have a headache. Did you play too many computer games? Yes, I did. I know I shouldn't, but the new games were really exciting!

I have a toothache. Do you brush your teeth every day? Well, usually. But sometimes I forget.

I have a stomachache. Did you have breakfast in the morning? No, I didn't. I know I should, but I wasn't hungry.

I have an earache. Do you clean your ears? Well, I try. But sometimes I forget.

I Can ...

- read and practice the *Early to Bed* chant by myself.
- ask and answer questions about aches and
 give reasons.

وزارق التعطيم Ministry of Education 2022 – 1444

CD4 13

۲

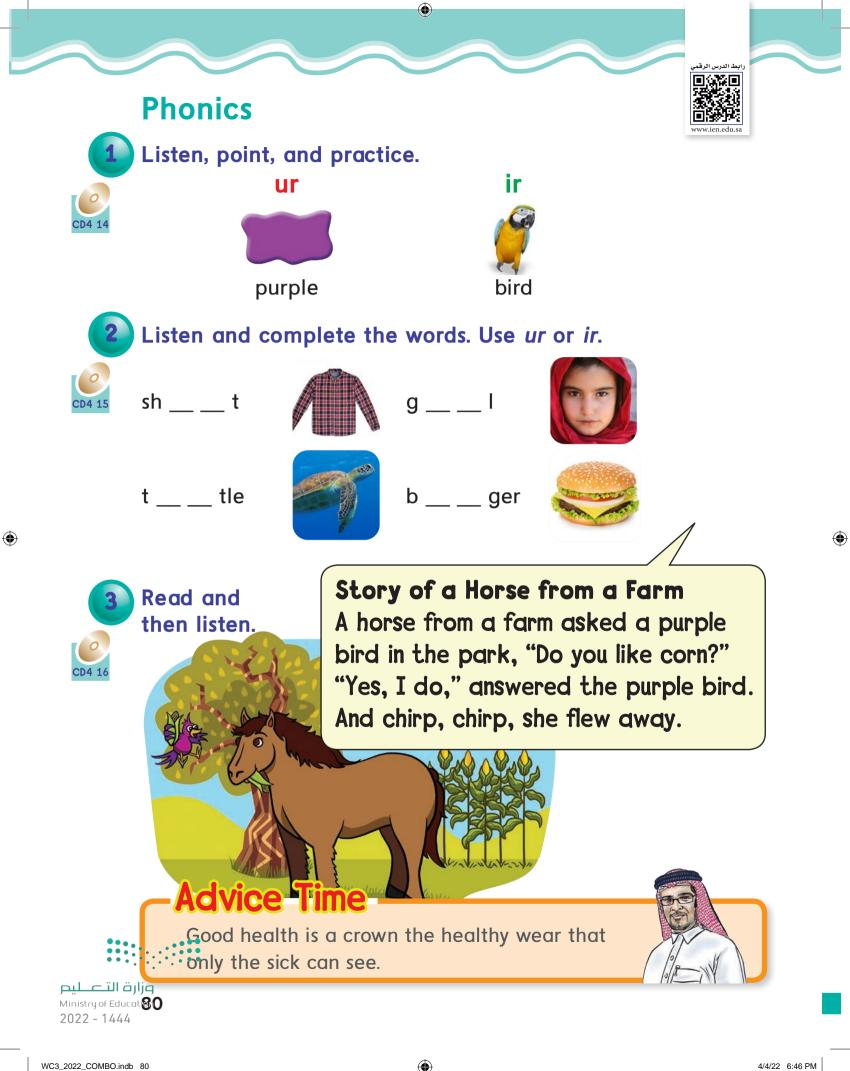







79

Unit 10







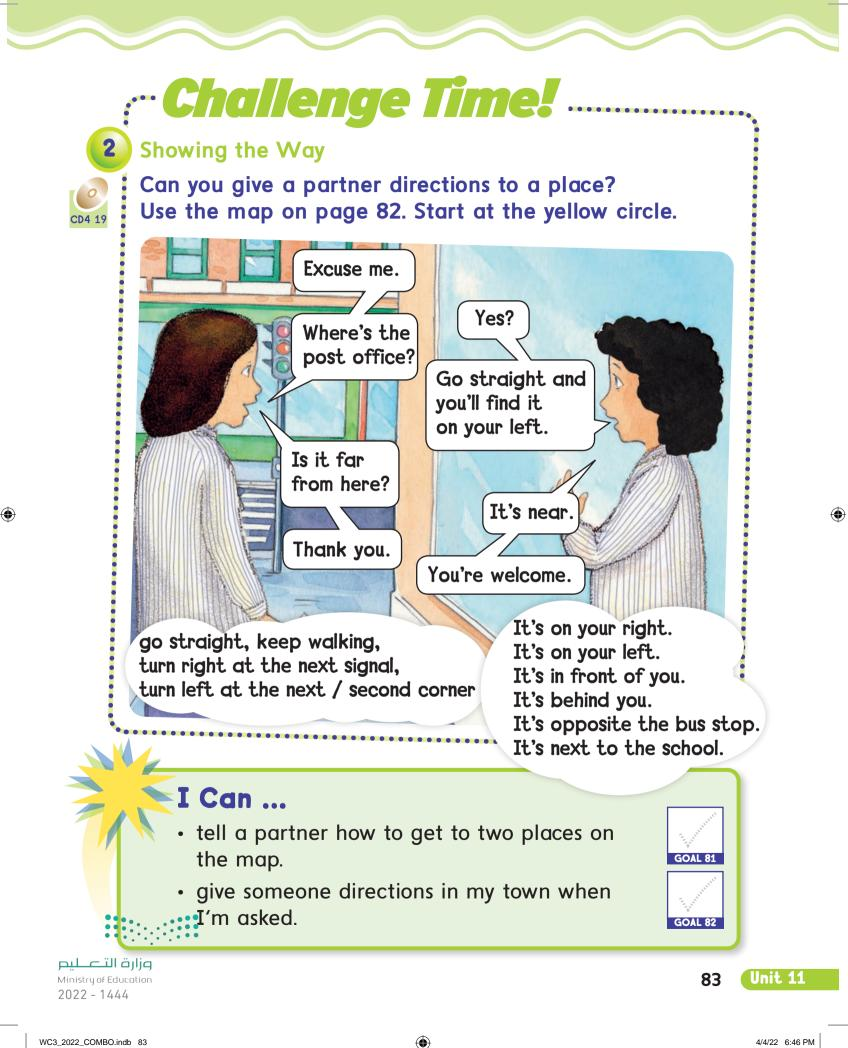
1 Listen and practice. Then act out in pairs. train station 0 CD4 18 supermarket elementary school post office convenience store bus stop Excuse me. Where's the ... It's far from here. post office? It's near here. train station? It's about a 5-minute walk. convenience store? It's only a few minutes. supermarket? It's right over there. elementary school? It's just around the corner. bus stop? Is it far? How long does it take? وزارة التعطيم Ministry of Educat 82 2022 - 1444 WC3_2022_COMBO.indb 82

۲

Finding Out Time

۲

4/4/22 6:46 PM



Grammar in Action



Listen and chant Going To.

1. I want a stapler and staples. I'm going to the stationery store.

 \bigcirc

- 2. You want some candy. You're going to the candy store.
- 3. My brother wants a new DVD. He's going to the DVD store.
- 4. Mom wants some bread and cakes. She's going to the bakery.
- 5. We want some books. We're going to the bookstore.
- 6. Grandma and Grandpa want some flowers and pots.

They're going to the flower store.

Listen and practice. Then do it in pairs.

0	I'm going	We're going
CD4 21	You're going	You're going
	Heis / She's going	They're going

وزارة التعطيم Ministry of Educat 84 2022 - 1444













Challenge Time!
Shopping Game
Can you play the Shopping Game and beat
Where are you going?
Ē. Ē.

bakery	stationery store	coffee shop
DVD store	bookstore	flower store
butcher shop	convenience store	supermarket

a partner?

۲

What do you want?

a stapler	some candy	a new DVD
some bread and cakes	some books	some flowers and pots
some meat	a newspaper	some eggs

That's right! Well done. It's fun. Let's do it again.

I Can ...

- say six names of stores.
- say what I want and where I'm going to
 buy it.

مزار<mark>ت التعطيم Ministry of Education</mark> 2022 - 1444

•

CD4 22

0

CD4 23

۲

Unit 11

GOAL 83

GOAL 84

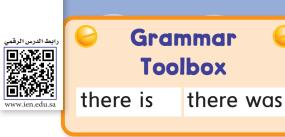
85

Reading and Writing



۲

Listen and read. Then chant.



There Was a Little Green House

There was a little green house, And in the little green house, There was a little brown house, And in the little brown house, There was a little yellow house, And in the little yellow house, There was a little white house, And in the little white house, There was a little red heart.

Change "house" to something else and chant in pairs. box bottle fish book doll letter in it in the source of the s (\mathbf{A})

()

Challenge Time! There are ... Write, Draw, and Present

Can you write your own version of the There Was a Little Green House chant and add pictures? Use words for rooms and things in the rooms.

A Big White House There was a big white house, And in the big white house, There were two floors. And on the first floor. There was a _____ And next to the living room, There was a _____ And on the second floor. There were two bedrooms,

And in the bedrooms,

There were

Talk about the rooms in your house and the things in them.

🖌 I Can ...

 read and chant the There Was a Little Green House chant.

۲

• write my own version of the *There Was* a Little Green House chant, add my own pictures, and present it.

وزارة التعطيم Ministry of Education 2022 - 1444

۲



There were ..



Unit 11 87







Unit 12 My Dream Vacation

۲

Finding Out Time

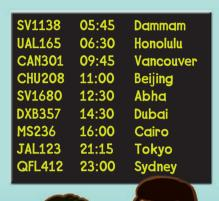
Listen and practice. Then do it in pairs.

I'm going to ...

CD4 30

1

1.



Where are you going?

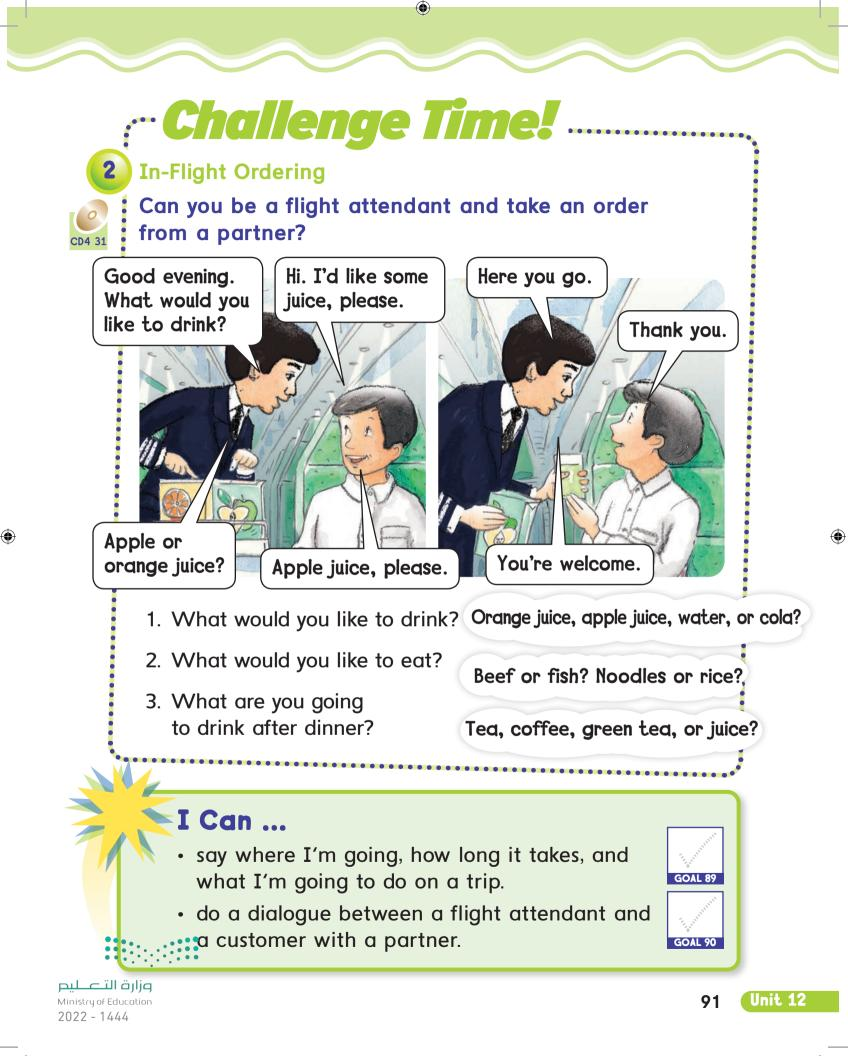
۲



It takes about ... two / three / four / five / six / seven / eight / nine hours.



مارت التعليم Ministry of Educat 2022 - 1444





You're going to visit You're going to visit You're going to visit They're going to visit

رارة التعليم Ministry of Educat 2022 - 1444

 (\bullet)

CD4 35

 (\bullet)

Challenge Time! -

Travel and Do

Can you play Travel and Do and beat a partner?

۲

Where are you going?

Najran	Lebanon	Jordan
Dubai	Jeddah	Dammam
Riyadh	Oman	Jizan

What are you going to do there?

ride	drive	shop
climb	eat	swim
visit	camp	watch

Only two more! You've got it!

I Can ...

- chant the Going To + Verb chant.
- say where I want to go on my trip and
 what I want to do there.

وزارق التعطيم Ministry of Education 2022 – 1444

:

GOAL 91

GOAL 92



Reading and Writing

Listen and read. Then chant.



المملكة العربية السعودية KINGDOM OF SAUDI ARABIA

This is the Kingdom of Saudi Arabia, A great and blessed land, Where the two Holy Mosques stand. The future will be strong and bright For all the children of the land. The vision will come true And all will be good and right! With the faith of the nation. With health and education, The vision will come true For all the population! The ships will come and go, From all over the globe. Businesses big and small, The Kingdom they will call The leader of them all!



Match with the pictures.

1. small

2. globe

3. business



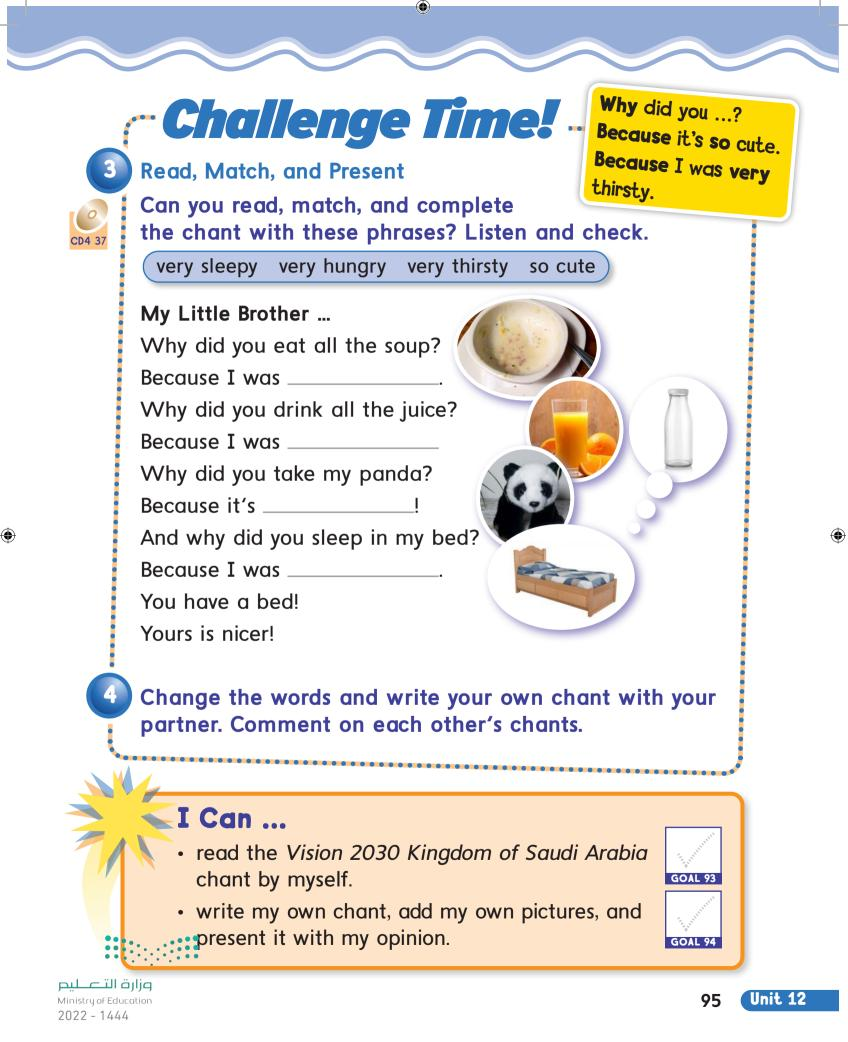


رارت التعليم Ministry of Educat**∳4** 2022 - 1444









WC3_2022_COMBO.indb 95

Phonics



0	
CD4 38	

Can you read these words?

1. Sounds and Letters	2. Days		
beautiful, clouds, seas, enough, interesting, silently, white, shining, barbecue, laughing, photo, square, scarf, squid	Sunday, Monday, Tuesday, Wednesday, Thursday, Friday, Saturday		
3. Months			
	4. Pronouns		



 (\bullet)

Listen, read, and chant.

I went to the mall and bought a new shirt. I put it on, but it was too big. I took it back and got a smaller one. I put it on, but it wasn't big enough. What can I do?

Write more verses for the chant with different things.





مالد تالقال Ministry of Educat 2022 - 1444



4 0 0 0 0 0 0 0 0 0 0 0 0 0 0 0 0 0 0 0	Holiday Postcard Can you pick one place you want to go and write a postcard from your trip?	Sunday, August 7th From Honolulu Dear Saeed, How are you? I'm in Hawaii. It took six hours to fly her I'm having a great time in H I'm learning to surf. It's gre		
		See you soon, Billy		•
	or <i>enough</i> to sa wrong size, price read and write	rords on my own and use <i>too</i> by if something is the right or e, etc. a short postcard from my trip.	GOAL 95	

2022 - 1444

۲



 \odot



۲

2 Look at the picture and circle the right word. Then listen and check.

1.		beech	beach	bead	bid	\checkmark
2.		рау	pine	pie	pin	
3.	and a sea	tease	cheese	chess	close	
4.		meat	team	mat	met	
5.	×	sell	less	seal	sale	
6.	M	ship	shape	sheep	heap	
7.		meat	meet	met	mit	
8.		patch	cheap	pitch	peach	

Listen, point, and say. Then say and mime. Piece of Cake!

B-e-a-c-h says beach. But head says head. Sneaker says sneaker. But sweater, sweater! Treasure says treasure. And bear says bear. But steak says steak. And so does break! It's not a mistake. Piece of cake!

رارة التعليم Ministry of Educat 2022 - 1444



2 Look at the pictures and write *ai, ay,* or *a_e*. Then listen and check.

1.	- OU	sn_ai_I	6.		rncoat
2.	May 1 2 3 4 5 6 7 8 9 10 1 12 13 14 15 16 17 18 19 20 21 22 23 24 25 26 27 28 29 30 31 1 1 14 14 14 15 16	M	7.		tp
3.		cron	8.	and a	ck
4.	August 1	d	9.	* *	pl
5.	Boot	chn	10.	A CAL	tI

3 Listen, point, and say. Circle all the words with *ai* and *ay*.

۲

A Rainy Day

It's a rainy day today. Stay in and play!

It's a rainy Saturday.

Let's play I say!

وارام التعطيم

Ministry of Education 2022 - 1444

CD5 06

۲

The snails are out. They're big and fat! It's a rainy day today. A rainy Saturday! So fresh, so cool ...



 (\mathbf{A})



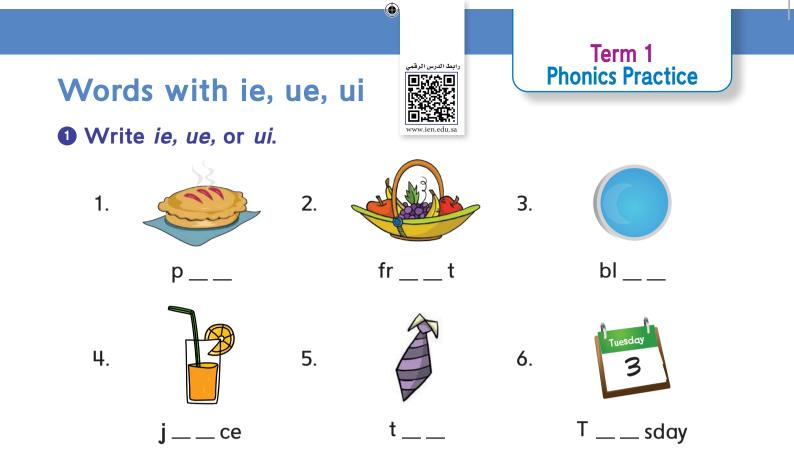
- She's feeling low.
- She'll miss the picnic!

رارة التعليم Ministry of Education 2022 - 1444

۲

She fell down and broke her toe,

Oh, no! She can't go!



2 Listen and write.

Joe likes apples. Joe likes bananas. Joe likes grapes. He likes all kinds of _____.

He is eating apple _____ and drinking a glass of _____.

X

۲

He is wearing a ______ _

He looks very cool!

وزارق التعطيم Ministry of Education 2022 – 1444

۲

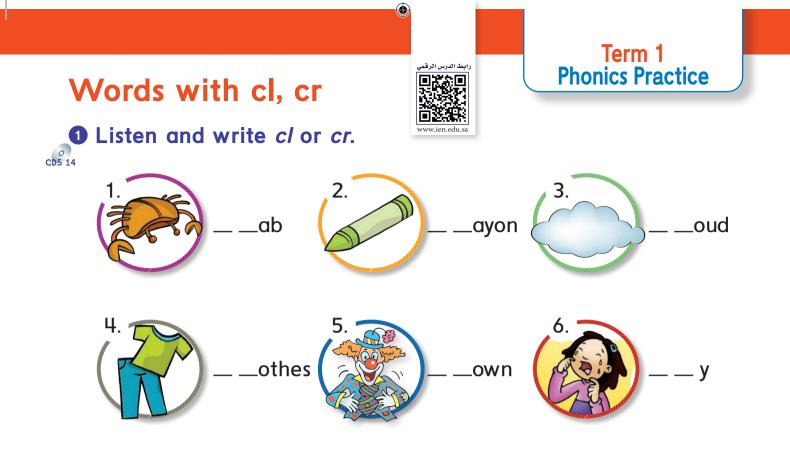


2 Look at the picture and circle the right word. Then listen and check.

1.		paint	point	pin	pond	~
2.		lower	clover	flower	follow	
3.		mouse	moose	mouth	mount	
4.	1000	thorough	sandstorm	husband	thousand	
5.		toy	boy	yolk	boil	
6.		down	lawn	clown	clone	
7.	£	loud	cloud	clone	clawed	
8.		brown	brand	row	bran	

ملاحتا قرائع Ministry of Educati 2022 - 1444

۲



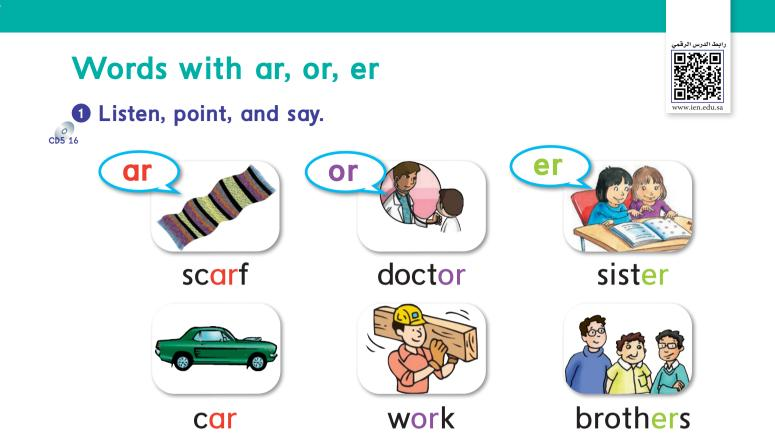
2 Read, listen, and chant.

If you're happy and you know it, Clap your hands (clap clap). If you're happy and you know it, Clap your hands (clap clap). If you're happy and you know it, Then your face will surely show it. If you're happy and you know it, Clap your hands (clap clap).

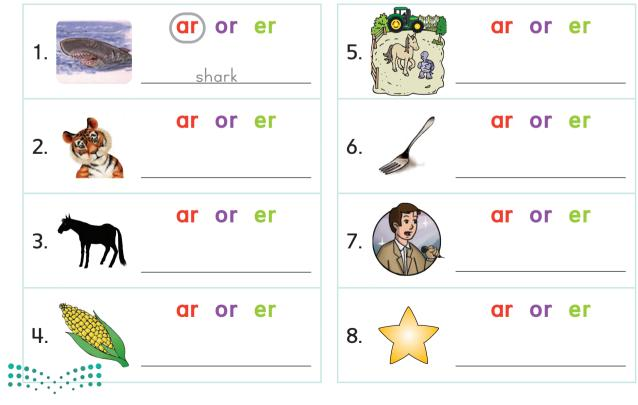
If you're sad and you know it, Cry and cry (wah wah). If you're sad and you know it, Cry and cry (wah wah). If you're sad and you know it, Then your face will surely show it. If you're sad and you know it, Cry and cry (wah wah).

مزارف التعطيم Ministry of Education 2022 – 1444

 (\bullet)



2 Look at the pictures, circle *ar, or,* or *er,* and write the words. Then listen and check your spelling.



تا قراز میلاد کرد Ministry of Educati 2022 - 1444

 (\bullet)

 (\bullet)

Words with ar, or, ur, ir

1 Read and circle the correct sentence.

1.	A. There is a horse and a purple turtle on the farm.
	B. There is a house and a purple turtle on the farm.
	C. There is a hose and a purple turtle on the farm.
2.	A. The bird in the park is wearing shorts.
Real and a second	B. The bird in the park is wearing a shirt.
R AK	C. The bard in the park is wearing a shirt.
3.	A. "Hello!" said the horse. "Chirp, chirp," answered the bird.
	B. "Hello!" said the bird."Chirp, chirp," answered the horse.
	C. "Hello" said the hose. "Chirp, chirp," answered the purple bard.
4. Do you like	A. "Do you like corn?" asked the house. "Yes, I do," answered the purple bird.
	B. "Do you like corn?" asked the horse. "Yes, I do," answered the purple turtle.
	C. "Do you like corn?" asked the purple turtle. "Yes, I do," answered the horse.

وزارق التعطيم Ministry of Education 2022 - 1444

۲

۲

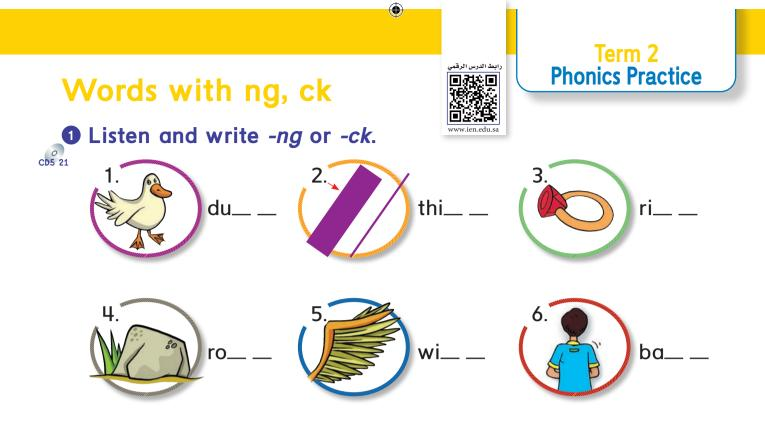


Listen, point, and say. Then say and mime. He's Going Camping



He's going camping. He's packing his backpack. His cousins are coming. To pick him up! He's packing his socks. He's taking his books. His cousins are calling. He's tying his shoes! Oh! Where are his keys? He has to unpack. And look in the bag! They're going camping. He runs out and back!

رارة التعليم Ministry of Education **06** 2022 - 1444



2 Read, listen, and say.

To the Market

Monday morning is market day. I go to the market for... One fish, for two fish, Three eggs, for four eggs. Five plums, for six plums. Seven cookies, for eight cookies. Nine pies, for ten pies. And bring them back home to eat.

Monday morning was market day. I went to the market to buy food. But I ate it all. Now I have a tummyache!

وزارق التعطيم Ministry of Education 2022 – 1444

۲

107

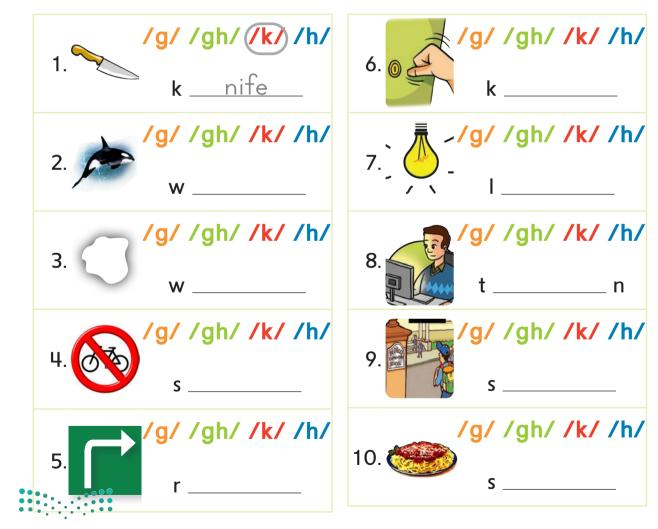
00

0

0



2 Look at the picture, write the word, and circle the silent Loos 24 letter. Then listen and check your answers.



میل حتا قرارم Ministry of Education 2022 - 1444

۲

			_	پالوقىي 12 ت	رابط الدرم 11 ()	Term 2 nonics Practice
	o <mark>rds wit</mark> sten and c				m.edu.sa	
205 25	knee	wrist	catch	future	station	write
000000000		ny basketb to d to fell on the (go to the t ground.	ournament. a fly ba	ll, I crashed	t at the ' into another
001020	After the ga The doctor u note. I want to be	uas very n	ice, so I w	, ,,,,,,,,,,,,,,,,,,,,,,,,,,,,,,,,,,,,	h	ay now. im a thank-you

2 Number the pictures in the order of what happened.



وزارق التعطيم Ministry of Education 2022 - 1444

۲

1







109

۲

Long Vowels

Listen and say.

2 Point and say the key words. Then listen and check.



 \odot

۲



۲

۲

Polite Vowels

Listen and say.

2 Point and say the key words. Then listen and check.

ai ch<mark>ai</mark>n rain train sn<mark>ai</mark>l -ay May August day May highway hay ea 0 p<mark>ea</mark>ch meat seal read **ee** May C 50 ° C 0 sleep cheese gr<mark>ee</mark>n week وزارة التعطيم

Ministry of Education **12** 2022 - 1444



 \odot

Vowel Digraphs and Murmuring Sounds



Listen and say.

2 Point and say the key words. Then listen and check.



Ministry of Education **14** 2022 – 1444

۲



Spelling Bee. Write and say as many words as you can with Vowel Digraphs and Murmuring Sounds. Play in class.

۲

وزارق التعطيم Ministry of Education 2022 – 1444

۲

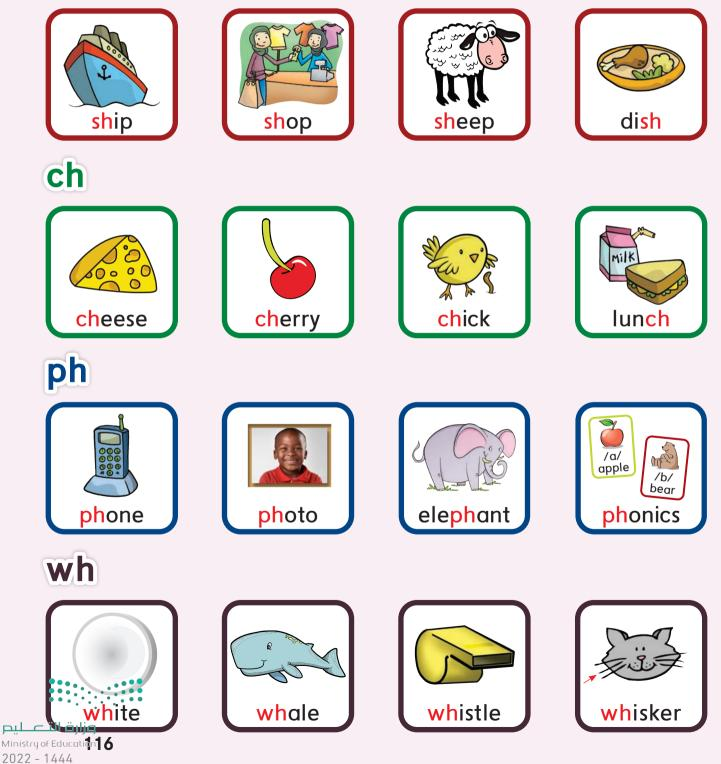
Consonant Digraphs

Listen and say.

2 Point and say the key words. Then listen and check.

sh

۲



ليم

۲




Consonant Blends



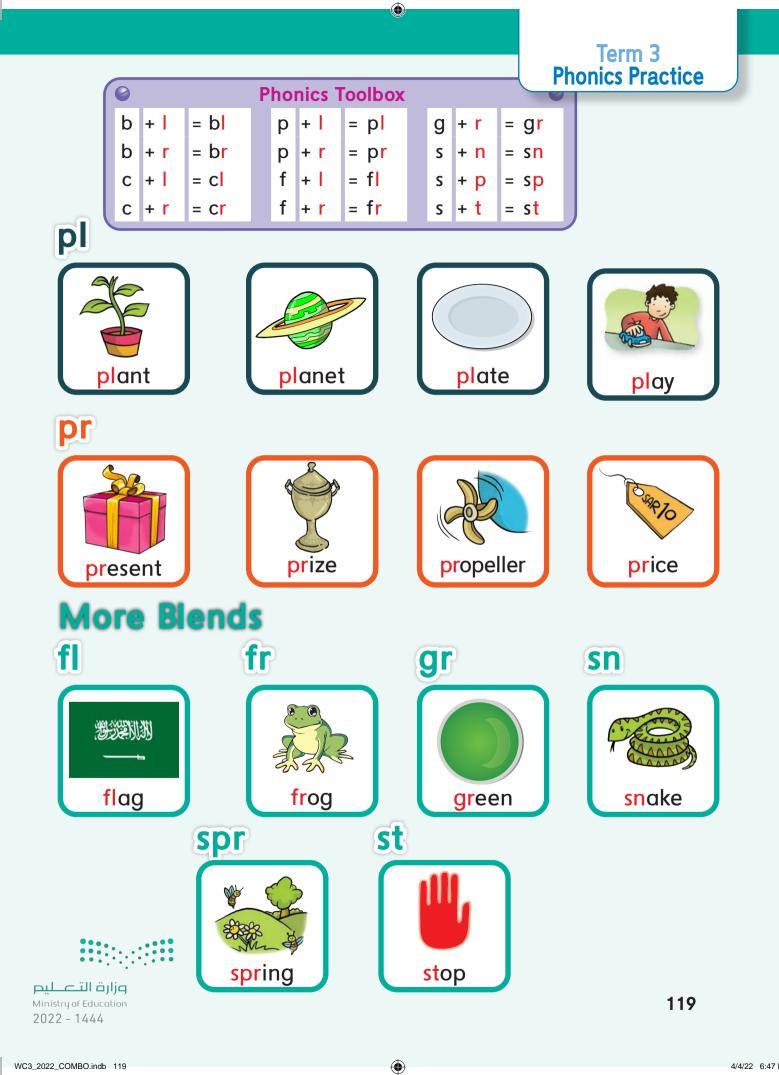
۲

Listen and say.

Point and say the key words. Then listen and check.



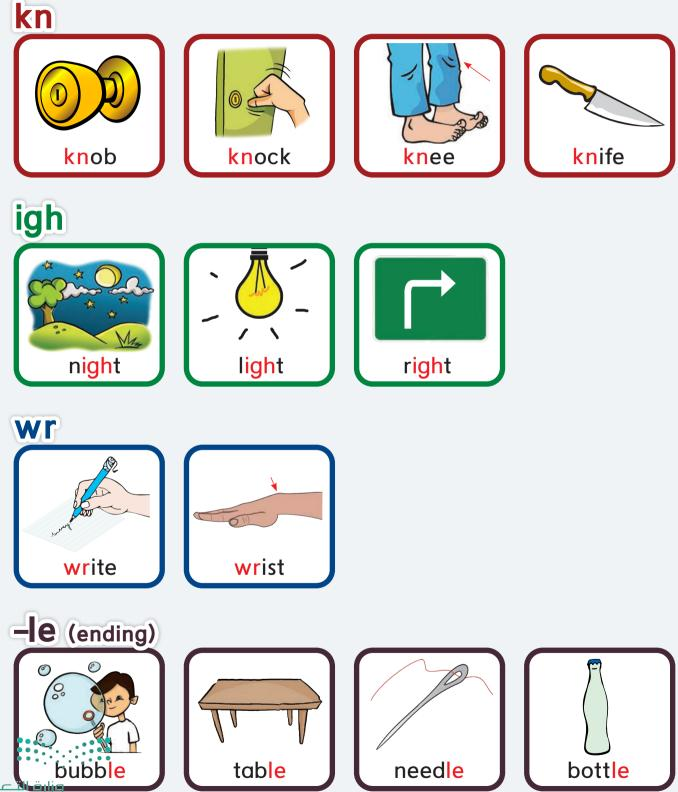
۲



More Rules

CD6 12 1 Listen and say.

Point and say the key words. Then listen and check.



میل کے البانی Ministry of Education **20** 2022 - 1444

۲

۲



Picture Dictionary







astronaut p42



bake bread p30



boat p16



bottle p86



bought (buy) p96



break (broke) p58





وزارة التعطيم Ministry of Education 22 2022 - 1444



brush my teeth p38



businessman p42



change p81



۲

()

catch a cold p58



clean up your room p26



climb p93



clothing store p81



coin p24



cook p42





وزارق التعطيم Ministry of Education 2022 – 1444

۲



come home p36




cooked (cook) p50



do some exercise p74



computer technician p42



crocodile p15



doll p86

۲



dolphin p12




doctor p42



drink (drank) p74



eat three meals p74



eggs p85



elementary school p82



engineer p42



fantastic p50



feed the fish p26





وزارة التعطيص Ministry of Education24 2022 - 1444

۲



fork p32

 (\bullet)

۲

p26



get first place p58



get up p34



go shopping p26



go to bed p34



great p50



have an operation p58



jump into bed p38



jump out of bed p38



junk food p74





knife p48



knock p48



۲

۲



knob p48



letter p86



make a rocket p58



nurse p42

ارة التعليم Ministry of Educati 2022 - 1444



lamb p70

lose a game p58



meet my friends p38



one thousand p49



lawyer p42



make a drink p30



mouse p15



pair of trousers p5

۲



pilot p42



play computer games p50



polar bear p15



post office p82



reporter p42



ride the bus home p38



right p83



وزارق التعطيم Ministry of Education 2022 - 1444

۲



scarf p72



seahorse p12



p66

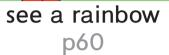


seal p12

127

۲







set the table p26



sign p89



(no) skateboards p89



kip breaktas p74



sleepy p78






snail p15

snow p16



stay home p50





ارة التعليم Ministry of Education 2022 - 1444

۲

۲

stuck in an

elevator p58



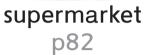




table tennis p59



take a bath p36



take out the trash p26



trampoline p50



wash the dishes

وزارق التعطيم Ministry of Education 2022 – 1444



teacher p42



turtle p15



win (a prize) p58



team captain p58



vacuum the floor p26



window p16

۲

Word List

After p 91 Against p 70 Apple juice p 91 Art p 69, 73, 92 Ate p 76, 77 Bakery p 84, 85 Big p 66, 73, 87, 94, 96 Beef p 91 Behind p 83 Bookstore p 84, 85 Bottle p 86, 88, 120 Bought p 96 Breakfast p 74, 75, 76, 79 Brother p 84, 95 Brush my teeth p 74, 75, 76 Brushed p 76, 77 Bus stop p 82, 83 Butcher shop p 85 Camel races p 92 Candy p 84, 85 Candy store p 84 Cakes p 84, 85 Catch p 121 Change p 81 Cheese p 116 Children's Art Show p 92 City p 68, 92 Climb p 93 Clothing store p 81 Coffee shop p 85 Coin p 114 Convenience store p 82, 85 Corner p 82, 83 Day p 66, 70, 74, 75, 79 Diving p 90 Dish p 92, 116 Do some exercise p 74 Doctor p 115 Drank p 76, 77 Drink p 74, 76, 91, 95 DVD p 84, 85 Early p 74, 75, 76, 78, 79 Eat p 74, 75, 76, 91 Eggs p 85 Elementary school p 66, 82 English camp p 90 Excuse me. p 82, 83 Far p 82, 83 Flower store p 84, 85 Fly p 97 Followed p 70, 77 Get p 83, 90 Get up p 74, 75, 76 Go to bed p 74, 75, 76 Goes p.70 Going 5 34, 85, 90 Good evening p 91

وزارق التعليم Ministry of Educati**d 32** 2022 – 1444

Got p 77, 96 Got up p 76 Globe p 94 Grade p 68, 69 Great p 94, 97 Green tea p 91 Grumpy p 78 Had p 70, 71 Healthy p 74, 75, 78, 80 Heart p 86 His p 67, 96 Horse p 80 How p 81, 82, 83, 90, 91, 97 How many p 66 In front of p 83 Introduce p 67 Junk food p 74 Just around the corner p 82 Keep walking p 83 Knife p 120 Knob p 120 Knock p 120 Lamb p 70, 71 Language p 69 Letter p 86 Library p 73 Live p 68, 73, 74, 75 Made p 70 Meals p 74 Meat p 85 Near p 82, 83 Never p 75 Newspaper p 85 Office p 73 On your left p 83 On your right p 83 Orange juice p 72, 91 Outside p 75 Park p 80 PE p 68, 69 Play p 70, 71, 74, 75, 76, 79, 119 Played p 76, 77 Points p 75 Post office p 82, 83 Present p 71, 87, 95 Principal's office p 73 Projector p 73 Questionnaire p 75 Ride p 93 Right p 82, 83, 88, 94, 120 Rules p 70, 71 Scarf p 72, 81,96 School bus p 66, 67, 82 School lunch p 66, 67 School uniform p 66, 67 Science p 69

۲

See you soon p 97 Sheep p 116 Shirt p 96, 115 Shining p 96 Should p 74, 75, 79 Shower p 75 Sick p 80 Sightseeing p 90 Signal p 83 Silently p 96 Skateboards p 89 Skiing p 90 Skip breakfast p 74 Sleepy p 78, 95 Social studies p 69 Sometimes p 75, 79 Sounds cool p 67 Stapler p 84, 85 Staples p 84 Stationery store p 85 Stayed p 77 Stay up p 74 Store p 81, 82, 84, 85 Straight p 83 Subject p 68, 69 Supermarket p 82, 85 Switch off p 89 Take a bath p 75 Teacher p 71, 77, 115 Teachers' lounge p 73 This year p 68, 69 Tired p 78 Too much p 71, 74 Too many p 74, 79 Traditional dishes p 92 Train station p 82 Turn left p 83 Turn right p 83 Turtle p 115 Usually p 75, 79 Vision p 94, 95 Visit p 92, 93 Was p 68, 69, 70, 86, 87, 95, 96, Watched p 76 Wealthy p 78 Went p 68, 70, 76, 77, 96 Wise p 78 World p 115 You're welcome. p 83, 91

aPm

 (\bullet)

 (\bullet)

۲

See p 70, 80, 97

	 -		10 C 10 C
1 Auc	rac		1Ct
		ĸ	121

Track	Unit	Student Book Section
2	1	Exercise 1. Listen and practice
3	1	Exercise 2. Small Talk
4	1	Exercise 3. Where do you live?
5	1	Exercise1. Listen, point, and repeat
6	1	Exercise 2. Listen, point, and say
7	1	Exercise 4. Whose are these?
8	1	Exercise 1. Listen, chant, and point
9	1	Exercise 4. Letter Sharing Game
10	1	Exercise 1. Listen, point, and practice
11	1	Exercise 3. Listen, say, and match
12	1	Exercise 4. Listen, say, and match
13	1	Exercise 5. Listen and circle the answer
14	2	Exercise 1. Listen, point, and practice
15	2	Exercise 2. Small Talk
16	2	Exercise 1. Listen, point, and say
17	2	Exercise 2. Listen, point, and chant
18	2	Exercise 3. Three Hints Game
19	2	Exercise 1. Listen, chant, and do
20	2	Exercise 3. Reading Race
21	2	Exercise 1. Listen and practice
22	2	Exercise 2. Listen, say, and match
23	2	Exercise 3. Listen and say
24	2	Exercise 4. Read and complete
25	3	Exercise 1. Listen, point, and practice
26	3	Exercise 2. Small Talk
27	3	Exercise 3. Sports and Activities Memory Quiz
28	3	Exercise 1. Listen and practice
29	3	Exercise 2. Listen, say, and do
30	3	Exercise 3. Question and Answer Race
31	3	Exercise 1. Listen, point, and say
32	3	Exercise 2. Listen, point, and chant
33	3	Exercise 3. Listen and read

CD 2 Audio Track List

Track	Unit	Student Book Section
2	3	Exercise 1. Listen, say, and match
3	3	Exercise 2. Listen, say, and match
4	3	Exercise 3. I'd like to but
5	4	Exercise 1. Listen, say, and do
6	4	Exercise 2. Small Talk
7	4	Exercise 3. Check Your Chores
8	4	Exercise 1. Listen and practice
9	4	Exercise 2. Listen and chant
10	4	Exercise 1. Listen and chant with actions
11	4	Exercise 3. What Are They Doing Now?
12	ц	Exercise 4.4. Sten, point, and say
13	4	Exercise 3. Spelling Bee
14.		Exercise 1. Listen and practice

2022 - 1444

۲

15	5	Exercise 2. Small Talk
16	5	Exercise 3. Interview your teacher and friends
17	5	Exercise 1. Listen and practice
18	5	Exercise 2. Listen, point, and chant
19	5	Exercise 3. What Time Is It?
20	5	Exercise 1. Listen, chant, and do
21	5	Exercise 3. Action Game
22	5	Exercise 1. Listen, point, and say
23	5	Exercise 2. Listen, number, and write
24	5	Exercise 3. Can you write the words
25	6	Exercise 1. Listen and practice the words
26	6	Exercise 2. Small Talk
27	6	Exercise 3. Interview your teacher and friends
28	6	Exercise 1. Listen and chant in pairs
29	6	Exercise 2. What Do They Do?
30	6	Exercise 1. Listen, chant, and do
31	6	Exercise 3. Job Action Guessing Game
32	6	Exercise 1. Listen, say, and match
33	6	Exercise 2. Listen, say, and number
34	6	Exercise 3. Listen and point

۲

CD 3 Audio Track List

Track	Unit	Student Book Section
2	7	Exercise 1. Listen and practice
3	7	Exercise 2. Ask, Listen, and Comment
4	7	Exercise 1. Listen and practice
5	7	Exercise 2. Listen and chant
6	7	Exercise 3. Listen and practice
7	7	Exercise 4. Verb Game 1
8	7	Exercise 4. Verb Game 2
9	7	Exercise 1. Listen and read
10	7	Exercise 2. Listen and circle
11	7	Exercise 4. Ordering in a Restaurant
12	7	Exercise 1. Listen, read, and practice
13	7	Exercise 2. Listen and check
14	7	Exercise 3. Listen and circle the words
15	7	Exercise 4. In the Shopping Mall
16	8	Exercise 1. Listen and practice
17	8	Exercise 2. Ask, Listen, and Comment
18	8	Exercise 1. Listen and practice
19	8	Exercise 2. Listen and chant
20	8	Exercise 3. Listen and practice
21	8	Exercise 4. Verb Game 1
22	8	Exercise 4. Verb Game 2
23	8	Exercise 1. Listen and read
24	8	Exercise 2. Practice in pairs
25	8	Exercise 3. What did they cook?
26	8	Exercise 1. Listen, point, and practice
27	8	Exercise 2. Listen and circle
28	8	Exercise 3. Listen and read
29	8	Exercise 5. A Fun Day

30	9	Exercise 1. Listen and practice
31	9	Exercise 2. Practice in pairs
32	9	Exercise 3. My School
33	9	Exercise 1. Listen and chant
34	9	Exercise 2. Ask a partner questions
35	9	Exercise 3. Listen and practice
36	9	Exercise 4. Subject Race 1
37	9	Exercise 4. Subject Race 2
38	9	Exercise 1. Listen and read
39	9	Exercise 2. Practice in pairs
40	9	Exercise 3. Listen, Match, and Present

CD 4 Audio Track List

2		Student Book Section
	9	Exercise 1. Listen, point, and practice
3	9	Exercise 2. Listen and complete the words
4	9	Exercise 4. My School
5	10	Exercise 1. Listen and practice
6	10	Exercise 2. Healthy Life Test
7	10	Exercise 1. Listen and chant
8	10	Exercise 2. Ask a partner questions
9	10	Exercise 3. Listen and practice
10	10	Exercise 4. Verb Game 1
11	10	Exercise 4. Verb Game 2
12	10	Exercise 1. Listen and read
13	10	Exercise 3. What's the matter?
14	10	Exercise 1. Listen, point, and practice
15	10	Exercise 2. Listen and complete the words
16	10	Exercise 3. Read and then listen
17	10	Exercise 4. Clothing Store
18	11	Exercise 1. Listen and practice
19	11	Exercise 2. Showing the Way
20	11	Exercise 1. Listen and chant
21	11	Exercise 2. Listen and practice
22	11	Exercise 3. Shopping Game
23	11	Exercise 3. What do you want?
24	11	Exercise 1. Listen and read
25	11	Exercise 2. Chant in pairs
26	11	Exercise 3. Write, Draw, and Present
27	11	Exercise 1. Listen, point, and practice
28	11	Exercise 2. Listen and number
29	11	Exercise 4. Signs
30	12	Exercise 1. Listen and practice
31	12	Exercise 2. In-Flight Ordering
32	12	Exercise 1. Listen and chant
33	12	Exercise 2. Listen and practice
34	12	Exercise 3. Travel and Do
35	12	Exercise 3. What are you going to do there?
36	12	Exercise 1. Listen and read
37	12	Exercise 3. Read, Match, and Present
38	12	Exercise 1. Can you read these words?
39	12	Exercise 2. Listen, read, and chant
40	12	Exercise 3. Holiday Postcard

133

4/4/22 6:47 PM

۲

	ï		ë
of 1			
I	4	4	4

2022 -

CD 5 Audio Track List Track Unit Phonics Practice Sect

Track	Unit	Phonics Practice Section
2	1	Exercise 1. Listen, point, and say
3	1	Exercise 2. Look at the picture
4	1	Exercise 3. Listen, point, and say
5	1	Exercise 1. Listen, point, and say
6	1	Exercise 2. Look at the pictures
7	1	Exercise 3. Listen, point, and say
8	2	Exercise 1. Listen, point, and say
9	2	Exercise 2. Look at the pictures
10	2	Exercise 3. Listen, point, and say
11	2	Exercise 2. Listen and write
12	3	Exercise 1. Listen, point, and say
13	3	Exercise 2. Look at the picture
14	3	Exercise 1. Listen and write
15	3	Exercise 2. Read, listen, and chant
16	4	Exercise 1. Listen, point, and say
17	4	Exercise 2. Look at the pictures
18	5	Exercise 1. Listen, point, and say
19	5	Exercise 2. Listen to the sound
20	5	Exercise 3. Listen, point, and say
21	5	Exercise 1. Listen and write
22	5	Exercise 2. Read, listen, and say
23	6	Exercise 1. Listen, point and say
24	6	Exercise 2. Look at the picture
25	6	Exercise 1. Listen and complete

CD 6 Audio Track List

۲

Track	Unit	Phonics Practice Section
2	7	Exercise 1. Listen and say
3	7	Exercise 2. Point and say the key words
4	8	Exercise 1. Listen and say
5	8	Exercise 2. Point and say the key words
6	9	Exercise 1. Listen and say
7	9	Exercise 2. Point and say the key words
8	10	Exercise 1. Listen and say
9	10	Exercise 2. Point and say the key words
10	11	Exercise 1. Listen and say
11	11	Exercise 2. Point and say the key words
12	12	Exercise 1. Listen and say
13	12	Exercise 2. Point and say the key words
14	12	Exercise 3. Listen and complete

CD 7 Audio Track List

Track	Unit	Workbook Section
2	1	Exercise 1. Listen and practice
3	1	Exercise 1. Listen and practice
4	1	Exercise 1. Listen and circle the right answer
5	1	Exercise 1. Listen and practice
6	• 4	Exercise 4. Leten and chant
	••••	

التعليم التعليم Ministry of Education **34**

24	3	Exercise 1. Listen and practice
25	3	Exercise 1. Copy and chant
26	4	Exercise 1. Listen and practice
27	4	Exercise 1. Listen and write
28	4	Exercise 1. Listen and practice
29	4	Exercise 1. Listen and practice
30	4	Exercise 1. Listen, practice, and do
31	4	Exercise 1. Look at the poem
32	4	Exercise 2. Listen and say the spelling
33	4	Exercise 1. Listen and write
34	5	Exercise 2. Listen to the story
35	5	Exercise 1. Listen and practice
36	5	Exercise 2. Listen and chant
37	5	Exercise 1. Listen to the time
38	5	Exercise 1. Listen and practice
39	5	Exercise 2. Look at the chant
40	5	Exercise 1. Listen and spell the words
41	5	Exercise 1. Listen and practice
42	6	Exercise 1. Listen and practice
43	6	Exercise 1. Listen and practice
44	6	Exercise 1. Listen to the questions
45	6	Exercise 1. Listen and practice
46	6	Exercise 1. Read the chant
47	6	Exercise 1. Listen and practice
48	6	Exercise 2. Listen and check the right box
49	6	Exercise 2. Listen and circle the numbers

۲

Exercise 1. Write these words

Exercise 1. Listen and read

Exercise 1. Listen and write

Exercise 1. Listen and chant

Exercise 1. Look at the chant

Exercise 1 Listen and number

Exercise 1. Listen and practice

Exercise 2. Listen and practice

Exercise 1. Listen and practice

Exercise 1. Listen and practice

Exercise 1. Read and chant

3 Exercise 1. Read

Exercise 1. Listen and read

Exercise 1. Listen and fill in the

Exercise 1. Listen and point to the

Exercise 1. Listen and practice the

Exercise 1. Listen, unscramble, and

7

8

9

10

11

12

13

14

15

16

17

18

19

20

21

22

23

1

1

1

2

2

2

2

2

2

2

2

3

З

3

З

3

write

blanks

words

chant

CD 8 Audio Track List

Track	Unit	Workbook Section
2	7	Exercise 1. Fill in the missing words
3	7	Exercise 1. Listen and practice
4	7	Exercise 1. Listen and practice
5	7	Exercise 1. Listen and write
6	7	Exercise 1. Listen and fill in the miss- ing words
7	7	Exercise 1. Listen and practice

49

12

Exercise 1. Listen and read

8 7 Exercise 1. Listen and match pictures and letters 9 7 Exercise 1. Listen and practice 10 8 Exercise 1. Listen and match Exercise 1. Listen and practice 11 8 12 Exercise 1. Listen and fill in the chart 8 Exercise 1. Listen and draw lines 13 8 14 8 Exercise 1. Fill in the missing words 15 8 Exercise 1. Listen and practice the opinions Exercise 1. Listen, match, and 16 8 practice 17 Exercise 1. Listen and complete the 8 missing words 18 0 Exercise 1. Listen and practice 19 9 Exercise 2. Listen and write 20 9 Exercise 1. Listen and fill in the missing words 21 9 Exercise 1. Fill in the missing words 0 Exercise 1. Fill in the missing words 22 23 9 Exercise 1. Write Exercise 1. Listen and circle the 24 9 words you hear 25 0 Exercise 2. Answer the questions Exercise 1. Listen and match with 26 10 the pictures 27 10 Exercise 3. Listen and then write Exercise 1. Listen and check the 28 10 correct box 29 Exercise 2. Listen and fill in the chart 10 30 10 Exercise 1. Listen and fill in the missing words Exercise 1. Listen and match 31 10 Exercise 1. Listen and match 32 10 Exercise 2. Listen and fill in the miss-33 10 ing words 34 11 Exercise 1. Listen and fill in the missing words 35 11 Exercise 1. Listen and draw 36 Exercise 1. Listen and match 11 37 Exercise 1. Listen and fill in the miss-11 ing words 38 11 Exercise 1. Listen and practice 39 11 Exercise 2. Listen and fill in the missing words 40 Exercise 1. Listen and fill in the miss-11 ing letters 41 11 Exercise 1. Listen and match 42 Exercise 1. Listen and practice 12 43 12 Exercise 1. Listen and practice 44 Exercise 1. Listen and match with 12 the pictures 45 12 Exercise 1. Listen and draw lines 46 12 Exercise 1. Listen and fill in the missing words 47 12 Exercise 1. Answer the questions 48 12 Exercise 1. Listen, find, and circle

Recognise and differentiate between the sounds of the s or se endings of third person singular Present Simple, as in "walks", as in "reads" in "walks", as in "reads" in "between the sounds of the s or se endings of third person singular Present Simple, as 			7/6 في نهايه العام سيكون الطلاب فادرين على:	
x Recognise and produce the consonant sound for ph as in "photo", gh as in "laugh". x Recognise and produce long works <i>ca</i> as in "leacher", <i>ca</i> as in "irke", <i>if ca</i> s in "rise", <i>if ca</i> s in "sent". x Recognise and produce to rose ronte Inglish digraphs <i>ca</i> s in "sent". Recognise and produce consonant chedges <i>cb</i> s in "shat", <i>if ca</i> s in "sent". x Recognise the different differenthetic s in "rise", <i>if ca</i> s in "sent". <td>الحد</td> <td></td> <td></td> <td>مز</td>	الحد			مز
Recognise and differentiate between the sounds of the s or ce endings of third person singular Present Simple, as in "walls", as in "reads" Image: Second Seco	الأدنى		By the end of the year students will be able to:	
Recognise and differentiate between the sounds of the s or ce endings of third person singular Present Simple, as in "walls", as in "reads" Image: Second Seco			Decorption and produce the concentrate cound for these in "whete" shas in "lower"	1/2
× in "welks", as in "reaches". × "processing and produce long works or as in "seacher", or as in "true", <i>i.e</i> as in "rice", <i>i.e</i> as in "pie", <i>any</i> as in. × "processing and produce some English digraphs on as in "goal" and are as in "sear". × Recognise and produce some English digraphs on as in "off and are as in "true", <i>i.e</i> as in "true", <i>i.e</i> as in "true", <i>i.e</i> as in "true", <i>i.e</i> as in "true". × Recognise and produce long works are an "more", and is in "true", <i>i.e</i> as in "true", <i>i.e</i> as in "true", <i>i.e</i> × Recognise and produce consonant endings <i>nk</i> as in "bank", <i>ang</i> as in "sparse", <i>ck</i> as in "clock", <i>ind</i> as in "shart". × Recognise and produce consonant endings <i>nk</i> as in "bank", <i>ng</i> as in "sparse", <i>and r</i> as in "seart". × Recognise and produce consonant blends <i>sk</i> as in "sharte". × Recognise and produce the consonant blends <i>sk</i> as in "sparse" and <i>sc</i> as in "seart". × Recognise and produce the consonant blends <i>sk</i> as in "sparse" and <i>sc</i> as in "seart". × Recognise and produce the consonant blends <i>sk</i> as in "sparse" and <i>sc</i> as in "seart". × Recognise and produce the consonant blends <i>sk</i> as in "sparse". × Recognise and produce the consonant blends <i>sk</i> as in "sparse". × Recognise and produce the consonant blends <i>sk</i> as in "sparse". × Recognise and produce the consonant				1/7
** "pdy", at as in "train". ** in "brown", ow as in "window" and ow as in "word", er as in "window", our as in "word", our as in "word", er as in "window", and as in "word". ** Recognize and produce some English digraphs or as in "off", and or as in "word". ** Recognize and produce long vowels and the softwar sound as in "art," as in "hort", as in "brother". ** Recognize and produce long vowels are as in "bank", ag as in "aptrace", are as in "bards", at as in "sourd", at a sin "sourd", and at and mow mucht * #<	×			2/3
× in "hown", ore as in "window" and ow as in "own", ore as in "window", are as in "window", are as in "window", and as in "off. Image: the second off off off off off off off off off of	×			3/2
x Recognise and produce long vowels us in 'huge' and use as in 'barkecue'. ure as in 'barse' and ir as in 'bark'. Recognise and produce consonant endings nk as in 'bark', ng as in 'spring', ex as in 'cleck', nd as in 'sand', nt as in 'tart'. Recognise the slotned consonant blends: ds as in 'barke', ng as in 'spring', ex as in 'sart'. Recognise the slotn gh as in 'inght' and the slott k as in 'barke', ng as in 'spring', ex as in 'scart'. x Recognise the slotn gh as in 'inght' and the slott k as in 'barke'. x Recognise the slotn gh as in 'inght' and the slott k as in 'barke'. x Recognise the slotn gh as in 'inght' and the slott k as in 'barke'. x Recognise and produce the consonant blends: slot as in 'barket'. x Recognise and produce the consonant blends: slot as in 'barket'. x Recognise and produce the consonant blends: slot an 'barket'. x Recognise and produce the consonant blends: slot an 'barket'. x Recognise and produce the consonant blends: slot an 'barket'. x Recognise and produce the consonant blends: slot an 'barket'. x Recognise and produce the consonant slotne slotne: sl	×			4/
× Recognise and produce long vowels: u as in "huge" and ue as in "barbe.ue", ur as in "purse" and tr as in "bird". Recognise and produce consonant endinge nk as in "bark", arg as in "spring", ck as in "clock", nd as in "sand", nt as in "tent". Recognise and produce the consonant blendes sk as in "skute", sg as in "square" and sc as in "scart". Recognise and produce the consonant blendes sk as in "skute", sg as in "square" and sc as in "scart". × Recognise and produce the consonant blendes sk as in "skute", sg as in "square" and sc as in "scart". × Recognise and produce the consonant blendes sk as in "skute", sg as in "square" and sc as in "scart". × Recognise and produce the consonant blendes sk as in "kate", sg as in "square" and sc as in "scart". × Recognise and produce the consonant blendes sk as in "kate", sg as in "square" and sc as in "scart". × Recognise and produce the consonant blendes sk as in "kate", sg as in "square" and sc as in "scart". × Recognise and produce the consonant blendes sk as in "kate", sg as in "square" and sc as in "scart". × Recognise and produce the consonant blendes sk as in "huge" and sc as in "scart". × Recognise and produce the consonant model scale sc	×		Recognise and produce some English digraphs: <i>oi</i> as in "oil" and <i>oy</i> as in "toy".	5/
Recognise and produce consonant endings: nk as in "bank", ng as in "spring", ck as in "clock", nd as in "smat", nd as in "tent". Recognise the silent ph as in "nght" and the silent k as in "nee". As questions using What, Who, Where, Why, Whose. Y As questions using the tay in a in "nght" and the silent k as in "nee". As questions using What, Who, Where, Why, Whose. Y	×		Recognise and produce long vowels and the schwa sound as in "car", as in forty", as in "brother".	6/
as in "ton". as in "act". Recognise and produce the consonant blends: sk as in "skate", sq as in "square" and sc as in "scart". I X Recognise the silent gh as in "night" and the silent k as in "have". I X Ask questions using What, Who, Whore, Why, Whose. I X Identify countable and uncountable nouns (some - any) and ask and answer about quantity using How much and How many. I X Identify and talk about family and friends using the verb to be (Affirmative, Negative, Questions, Short I X Tell the time (o' clock, half past, a quarter to, a quarter past). I X Tell the time (o' clock, half past, a quarter to, a quarter past). I X Talk about corepations. I X Talk about corepations. I X Talk about corepations. I X Talk about sports and household chores. I X Talk about sports and household chores. I X Talk about different items in a house using There is / There are. I X Talk about different items of the dy (in the afferencon, in the evening). I X Talk about the using the imperative. I X Use subject an	×			7/
× Recognise the silent gh as in "night" and the silent k as in "knee". 1 × Ask questions using What, Who, Where, Why, Whose. 1 × Identify countable and uncountable nouns (some - any) and ask and answer about quantity using How much and How many. 1 × Identify and talk about family and friends using the verb to be (Affirmative , Negative, Questions, Short 1 × Identify and talk about family and friends using the verb to be (Affirmative - Questions - Short answers) - Negative) 1 × Identify and about cocupations. 1 × Identify countables on - Short answers). 1 × Identify countables on - Short answers). 1 × Talk about cocupations. 1 × Talk about activities happening at the moment of speaking using the Present Progressive (Affirmative - Negative - Questions - Short answers). 1 × Talk about tactivities happening at the moment of speaking using the Present Progressive (Affirmative - Negative - Questions on using the reser to progressive Case (*). 2 × Talk about tactivities happening at the moment of speaking using the Orgensize and the Dossessive Case (*). 2 × Talk about tactivities happening at the moment of speaking using tho case (*). 2 </td <td></td> <td></td> <td></td> <td>8/</td>				8/
× Ask questions using What, Who, Where, Why, Whose. 1 × Identify countable and uncountable nouns (some - any) and ask and answer about quantity using How much and How many. 1 × Identify countable and uncountable nouns (some - any) and ask and answer about quantity using How much and How many. 1 × Identify and talk about family and friends using the verb to be (Affirmative, Negative, Questions, Short 1 × Identify and talk about family and friends using the verb (obe (Affirmative - Questions - Short answers) - Negative - Questions - Short answers - Negative) 1 × Identify and talk about activities using the Present Simple (Affirmative - Questions - Short answers) - Negative - Questions - Short answers). 1 × Talk about activities happening at the moment of speaking using the Present Progressive (Affirmative - Negative - Question - Short answers). 1 × Talk about activities ing possessive pronouns (mine, yours, his, hers). Whose and the Possessive Case ('s). 2 × Talk about forter items in a house using There is / There are. 2 Identify and talk about fored. 2 V Talk about curve items of the day (in the afternoon, in the evening). 2 × Talk about true using the imperative. 2 × Talk about thefiferent items of the day (in the afternoon, i			Recognise and produce the consonant blends: sk as in "skate", sq as in "square" and sc as in "scarf".	9/
X Mentify countable and uncountable nouns (some - any) and ask and answer about quantity using How much and How mapy. 1 X Mentify and talk about family and friends using the verb to be (Affirmative, Negative, Questions, Short Answers), the verb to have and possessive adjectives, can/can't 1 X Tell the time (o' clock, half past, a quarter to, a quarter past). 1 X Tell the time (o' clock, half past, a quarter to, a quarter past). 1 X Talk about comparing at the moment of speaking using the Present Brogressive (Affirmative - Negative - Questions - Short answers). 1 X Talk about aports and household chores. 1 X Describe location (on, in, under, next to, between, opposite, in front of, behind). 1 X Talk about toivities happening at the moment of speaking using the Present Progressive (Affirmative - Negative - Questions - Short answers). 1 X Talk about toivities happening at the moment of speaking using the Present Progressive (Affirmative - Negative - Questions and house using There is / There are. 1 X Talk about toivities happening at the moment of speaking using the Present Brogressive Case ('s). 2 X Talk about third traits in a house using There is / There are. 1 X Talk about toid. 2 2 X Talk about t	×		Recognise the silent gh as in "night" and the silent k as in "knee".	10
x and How many. 1 x Identify and talk about family and friends using the verb to be (Affirmative, Negative, Questions, Short 1 x Tell the time (o' clock, half past, a quarter to, a quarter past). 1 x Tell the time (o' clock, half past, a quarter to, a quarter past). 1 x Tell the time (o' clock, half past, a quarter to, a quarter past). 1 x Talk about cervidy a citvities using the Present Simple (Affirmative – Questions – Short answers – Negative) 1 x Talk about activities happening at the moment of speaking using the Present Progressive (Affirmative – Negative – Question – Short answers). 1 x Talk about activities happening at the moment of speaking using the Present Progressive (Affirmative – Negative – Question – Short answers). 1 x Talk about activities happening at the moment of speaking using the Present Progressive (Affirmative – Negative – Negative – Question – Short answers). 1 x Talk about food. 2 2 x Talk about food bipet personal pronoms (I, you, he, etc. / me, you, him, etc.). 2	×		Ask questions using What, Who, Where, Why, Whose.	11
x Image: Second Sec	×	eaking		12
x Image: Tell the time (o' clock, half past, a quarter to, a quarter past). Image: Talk about everyday activities using the Present Simple (Affirmative – Questions – Short answers – Negative) x Talk about activities appening at the moment of speaking using the Present Progressive (Affirmative – Negative – Questions – Short answers). Image: Talk about activities appening at the moment of speaking using the Present Progressive (Affirmative – Negative – Questions – Short answers). x Talk about activities appening at the moment of speaking using the Present Progressive (Affirmative – Negative – Questions – Short answers). Image: Talk about activities appening at the moment of speaking using the Present Progressive (Affirmative – Negative – Questions – Short answers). x Talk about activities and household chores. Image: Talk about faither times of the day (in the speaking using the Present Progressive Case (s). Image: Talk about faither times of the day (in the affirmative – Megative – M	×	and Sp		13
× Talk about occupations. 1 × Talk about occupations. 1 × Talk about accupations. 1 × Talk about accupations. 1 × Talk about sports and household chores. 1 × Describe location (on, in, under, next to, between, opposite, in front of, behind). 1 × Describe location (on, in, under, next to, between, opposite, in front of, behind). 1 × Talk about sports and household chores. 2 × Talk about of code of a target sport	×	ing	Tell the time (o' clock, half past, a quarter to, a quarter past).	14
× Talk about occupations. 1 × Talk about activities happening at the moment of speaking using the Present Progressive (Affirmative - Negative - Questions - Short answers). 1 × Talk about activities happening at the moment of speaking using the Present Progressive (Affirmative - Negative - Questions - Short answers). 1 × Talk about sports and household chores. 1 × Describe location (on, in, under, next to, between, opposite, in front of, behind). 1 × Talk about about sports and household chores. 2 × Identify and talk about food. 2 Order at a restaurant using <i>Td like</i> . 2 Give directions. 2 × Talk about rules using the imperative. 2 Use subject and object personal pronouns (I, you, he, etc. / me, you, him, etc.). 2 × Talk about the different times of the day (in the afternoon, in the evening). 2 × Talk about fueres in a town using the Past Simple of the verb to be and There was / There were / the event / There was / There were / the event / the event / the event / There was / There were / the event / thevent / thevent / thevent / there / thevent / the event / the even	, v	sten	Talk about everyday activities using the Present Simple (Affirmative – Questions – Short answers – Negative)	15
× Talk about activities happening at the moment of speaking using the Present Progressive (Affirmative - Negative - Questions - Short answers). 1 × Talk about sports and household chores. 1 × Describe location (on, in, under, next to, between, opposite, in front of, behind). 1 × Talk about possession using possessive pronouns (mine, yours, his, hers), Whose and the Possessive Case (s). 2 × Identify and talk about food. 2 Order at a restaurant using <i>Tal like</i> . 2 Give directions. 2 × Talk about rules using the imperative. 2 Use subject and object personal pronouns (I, you, he, etc. / me, you, him, etc.). 2 × Talk about the different times of the day (in the afternoon, in the evening). 2 × Talk about past activities and events (Past Simple of the verb to be. 2 × Talk about future plans using going to. 3 × Ware / There warent/. 3 × Talk about future plans using going to. 3 × Ware comparisons, e.g. people, animals, using the comparative and superlative form. 3 × Ware comparisons, e.g. people, animals, using the comparative and superlative form. 3 × Ware comparisons (because, and, but). 3 Use conjunctions (because, and, but). <t< td=""><td>Â</td><td>Ē</td><td>and adverbs of frequency (always, sometimes, never).</td><td>15</td></t<>	Â	Ē	and adverbs of frequency (always, sometimes, never).	15
× Negative - Questions - Short answers). 1 × Talk about sports and household chores. 1 × Describe location (on, in, under, next to, between, opposite, in front of, behind). 1 × Talk about different items in a house using There is / There are. 2 × Identify and talk about food. 2 Order at a restaurant using <i>I'd like</i> . 2 Give directions. 2 × Identify places in a town using the Past Simple of the verb to be. × Talk about the different items of the day (in the afternoon, in the evening). × Identify places in a town using the Past Simple of the verb to be. × Talk about the different items of the day (in the afternoon, in the evening). × Talk about the past and describe past experiences using the Past Simple of the verb to be and There was / There were / There wasn' / There were /t. × Talk about future plans using going to. 3 × Make comparisons, e.g. people, animals, using the comparative and superlative form. 3 × Talk about future plans using going to. 3 × Follow a simple text while listening to the audio recording. 3 × Vunderstand the main idea and/yor basic informatio	×		Talk about occupations.	16
Negative - Questions - Short answers). 1 X Talk about sports and household chores. 1 X Describe location (on, in, under, next to, between, opposite, in front of, behind). 1 X Talk about different items in a house using <i>There is / There are</i> . 2 X Identify and talk about food. 2 Order at a restaurant using <i>I'd like</i> . 2 Give directions. 2 X Talk about all different items of the day (in the afternoon, in the evening). 2 X Talk about different items of the day (in the afternoon, in the evening). 2 X Talk about different items of the day (in the afternoon, in the evening). 2 X Talk about the different times of the day (in the afternoon, in the evening). 2 X Talk about the past and describe past experiences using the Past Simple of the verb to be and There was / There ware / T	×		Talk about activities happening at the moment of speaking using the Present Progressive (Affirmative -	17
× Describe location (on, in, under, next to, between, opposite, in front of, behind). 1 × Talk about possession using possessive pronouns (mine, yours, his, hers), Whose and the Possessive Case ('s). 2 × Talk about different items in a house using <i>There is / There are</i> . 2 × Identify and talk about food. 2 Order at a restaurant using <i>I'd like</i> . 2 Give directions. 2 × Talk about the imperative. 2 Use subject and object personal pronouns (I, you, he, etc. / me, you, him, etc.). 2 identify places in a town using the Past Simple of the verb to be. 2 × Talk about the different times of the day (in the afternoon, in the evening). 2 Vise prepositions of time (in, on, before, at, after). 2 × Talk about the past and describe past experiences using the Past Simple of the verb to be and There was / There was / There was / There was / t / There was / t / There was / t / There was / to the event / 2 × Talk about the past and describe past experiences using the Comparative and superlative form. 3 × Talk about sole (occause, and, but). 3 × Talk about future plans using going to. 3 × Follow a simple text while li				
× Talk about possession using possessive pronouns (mine, yours, his, hers), Whose and the Possessive Case (s). 2 × Talk about different items in a house using <i>There is / There are</i> . 2 × Identify and talk about food. 2 Order at a restaurant using <i>I'd like</i> . 2 ive directions. 2 × Talk about rules using the imperative. 2 Use subject and object personal pronouns (I, you, he, etc. / me, you, him, etc.). 2 × Talk about the different times of the day (in the afternoon, in the evening). 2 × Talk about the different times of the day (in the afternoon, in the evening). 2 × Talk about the past and describe past experiences using the Past Simple of the verb to be and There was / There were f / There wasn' t / There weren ft. 3 × Talk about the past and describe past experiences using the Past Simple of the verbs). 3 ✓ Talk about the past and describe past experiences using the comparative and superlative form. 3 ✓ Talk about future plans using going to. 3 ✓ Use conjunctions (because, and, but). 3 ✓ Vise intensifiers (so, very). 3 × Follow a simple text while listening to the audio recording. 3 × Read and count cardinal numbers to1000. 3 × <td>×</td> <td></td> <td>Talk about sports and household chores.</td> <td>18</td>	×		Talk about sports and household chores.	18
× Talk about different items in a house using <i>There is / There are.</i> 2 × Identify and talk about food. 2 Order at a restaurant using <i>I'd like.</i> 2 Give directions. 2 Talk about rules using the imperative. 2 Use subject and object personal pronouns (I, you, he, etc. / me, you, him, etc.). 2 × Identify places in a town using the Past Simple of the verb to be. 2 × Talk about the different times of the day (in the afternoon, in the evening). 2 Use subject and object personal pronouns (I, you, he, etc. / me, you, him, etc.). 2 × Talk about the different times of the day (in the afternoon, in the evening). 2 Use prepositions of time (in, on, before, at, after). 2 × Talk about past activities and events (Past Simple of regular and irregular verbs). 3 Make comparisons, e.g. people, animals, using the comparative and superlative form. 3 Talk about future plans using <i>ging to</i> . 3 Use conjunctions (because, and, but). 3 Use conjunctions (because, and, but). 3 Use intensifiers (so, very). 3 × Follow a simple text while listening to the audio recording. 3 <td>×</td> <td></td> <td>Describe location (on, in, under, next to, between, opposite, in front of, behind).</td> <td>19</td>	×		Describe location (on, in, under, next to, between, opposite, in front of, behind).	19
× Identify and talk about food. 2 Order at a restaurant using <i>I'd like</i> . 2 Give directions. 2 × Talk about rules using the imperative. 2 Use subject and object personal pronouns (I, you, he, etc. / me, you, him, etc.). 2 × Identify places in a town using the Past Simple of the verb to be. 2 × Talk about the different times of the day (in the afternoon, in the evening). 2 Use prepositions of time (in, on, before, at, after). 2 × Talk about the past and describe past experiences using the Past Simple of the verb to be and There was / There were / There weren't. 2 × Talk about future plans using going to. 2 Use conjunctions (because, and, but). 2 Use intensifiers (so, very). 2 × Follow a simple text while listening to the audio recording. 2 × Read and comprehend simple sentences and simple texts. 2 × Read and comprehend simple sentences and simple texts. 2 × Keepinke and the main idea and specific information in short simple texts. 2 × Keepinke and the main idea and specific information. 4 Vinte short an	×			20
Order at a restaurant using I'd like. 2 Give directions. 2 Talk about rules using the imperative. 2 Use subject and object personal pronouns (1, you, he, etc. / me, you, him, etc.). 2 Identify places in a town using the Past Simple of the verb to be. 2 Talk about the different times of the day (in the afternoon, in the evening). 2 Use prepositions of time (in, on, before, at, after). 2 Talk about past and describe past experiences using the Past Simple of the verb to be and There was / There were / There wasn't / There weren't. 3 Talk about past activities and events (Past Simple of regular and irregular verbs). 3 Make comparisons, e.g. people, animals, using the comparative and superlative form. 3 Talk about future plans using going to. 3 Use conjunctions (because, and, but). 3 Use intensifiers (so, very). 3 K Read and count cardinal numbers to1000. 3 Read and count cardinal numbers to1000. 3 Read and count cardinal numbers to1000. 4 K 4 Apply basic rules of punctuation. 4 Vinte short simple words/phrases to complete a paragraph. 4 Write short simple words/phrases to complete a paragraph. 4 Write short answers to simple questions. 4 Write short any tr				21
Second	×			22
× Talk about rules using the imperative. 2 × Use subject and object personal pronouns (I, you, he, etc. / me, you, him, etc.). 2 × Identify places in a town using the Past Simple of the verb to be. 2 × Talk about the different times of the day (in the afternoon, in the evening). 2 × Talk about the gast and describe past experiences using the Past Simple of the verb to be and There was / There were / There wasn' / There were 't. 2 × Talk about the past and describe past experiences using the Past Simple of the verb to be and There was / There were / There wasn' / There were 't. 3 × Talk about past activities and events (Past Simple of regular and irregular verbs). 3 Make comparisons, e.g. people, animals, using the comparative and superlative form. 3 Talk about future plans using going to. 3 Use conjunctions (because, and, but). 3 Use intensifiers (so, very). 3 × Follow a simple text while listening to the audio recording. 3 × Read and count cardinal numbers to1000. 3 Read and count cardinal numbers to1000. 3 Read ad comprehend simple sentences and simple texts. 4 × Read and comprehend simple sentences and simple texts. 4 × Write short simple words/phrases to complet a paragraph. 4 <t< td=""><td></td><td></td><td></td><td>23</td></t<>				23
X Use subject and object personal pronouns (I, you, he, etc. / me, you, him, etc.). 2 X Identify places in a town using the Past Simple of the verb to be. 2 X Talk about the different times of the day (in the afternoon, in the evening). 2 V Use prepositions of time (in, on, before, at, after). 2 X Talk about the past and describe past experiences using the Past Simple of the verb to be and There was / There ware / There / There ware / There / There / There / There /				24 25
× Identify places in a town using the Past Simple of the verb to be. 2 × Talk about the different times of the day (in the afternoon, in the evening). 2 Use prepositions of time (in, on, before, at, after). 2 × Talk about the past and describe past experiences using the Past Simple of the verb to be and There was / There were / There wasn't / There weren't. 2 × Talk about past activities and events (Past Simple of regular and irregular verbs). 3 Make comparisons, e.g. people, animals, using the comparative and superlative form. 3 Talk about future plans using going to. 3 Use conjunctions (because, and, but). 3 Use intensifiers (so, very). 3 × Follow a simple text while listening to the audio recording. 3 Understand the main idea and/or basic information in short monologues or dialogues. 3 × Read and count cardinal numbers to1000. 3 × Read and count cardinal numbers to1000. 3 × Read and simple sentences and simple texts. 4 × Read and specific information in short simple texts. 4 × Apply basic rules of punctuation. 4 × Write short simple words/phrases				-
× Talk about the different times of the day (in the afternoon, in the evening). 2 Use prepositions of time (in, on, before, at, after). 2 × Talk about the past and describe past experiences using the Past Simple of the verb to be and There was / There were / There wasn't / There weren't. 2 × Talk about past activities and events (Past Simple of regular and irregular verbs). 3 Make comparisons, e.g. people, animals, using the comparative and superlative form. 3 Talk about future plans using going to. 3 Use intensifiers (so, very). 3 × Follow a simple text while listening to the audio recording. 3 × Read and count cardinal numbers to1000. 4 × Read and count cardinal numbers to1000. 4 <tr< td=""><td></td><td></td><td></td><td>26</td></tr<>				26
Use prepositions of time (in, on, before, at, after). 2 × Talk about the past and describe past experiences using the Past Simple of the verb to be and There was / There were / There wasn't / There weren't. 3 Talk about past activities and events (Past Simple of regular and irregular verbs). 3 Make comparisons, e.g. people, animals, using the comparative and superlative form. 3 Talk about future plans using going to. 3 Use conjunctions (because, and, but). 3 Use intensifiers (so, very). 3 × Follow a simple text while listening to the audio recording. 3 Understand the main idea and/or basic information in short monologues or dialogues. 3 × Read and count cardinal numbers to1000. 3 × Read and count cardinal numbers to1000. 3 × Read and count cardinal numbers to1000. 4 × Read and count cardinal numbers to 1000. 4 × Read simple illustrated stories. 4 × Read and superlific information. 4 × Write short simple words/phrases to complet a paragraph. 4 × May basic rules of punctuation (e.g. use capital letters, full stops, question marks, exclamation marks). 4				28
× Talk about the past and describe past experiences using the Past Simple of the verb to be and There was / There were / There wasn't / There weren't. 3 × Talk about past activities and events (Past Simple of regular and irregular verbs). 3 × Talk about past activities and events (Past Simple of regular and irregular verbs). 3 × Talk about future plans using going to. 3 × Use conjunctions (because, and, but). 3 × Follow a simple text while listening to the audio recording. 3 × Follow a simple text while listening to the audio recording. 3 × Follow a simple text while listening to the audio recording. 3 × Read and count cardinal numbers to1000. 3 × Read and count cardinal numbers to1000. 3 × Read and comprehend simple sentences and simple texts. 3 × Read and comprehend simple sentences and simple texts. 4 × Read and specific information in short simple texts. 4 × Associate verbal with visual information. 4 × Apply basic rules of punctuation (e.g. use capital letters, full stops, question marks, exclamation marks). 4 × Apply b	~			29
Talk about past activities and events (Past Simple of regular and irregular verbs). 3 Make comparisons, e.g. people, animals, using the comparative and superlative form. 3 Talk about future plans using going to. 3 Use conjunctions (because, and, but). 3 Vest intensifiers (so, very). 3 × Follow a simple text while listening to the audio recording. 3 × Follow a simple text while listening to the audio recording. 3 × Read and count cardinal numbers to1000. 3 × Read and count cardinal numbers to1000. 3 × Read and comprehend simple sentences and simple texts. 3 × Read and comprehend simple sentences and simple texts. 3 × Yet Recognise basic rules of punctuation. 4 × Yet Associate verbal with visual information in short simple texts. 4 × Yet Apply basic rules of punctuation (e.g. use capital letters, full stops, question marks, exclamation marks). 4 × Yet Write simple sentences to comvey personal information. 4 × Write simple sentences to comvey personal information. 4 × Use the definite and indefinite article (a/an/the). 4	×		Talk about the past and describe past experiences using the Past Simple of the verb to be and There was / There	3(
Make comparisons, e.g. people, animals, using the comparative and superlative form. 3 Talk about future plans using going to. 3 Use conjunctions (because, and, but). 3 Follow a simple text while listening to the audio recording. 3 Understand the main idea and/or basic information in short monologues or dialogues. 3 Read and count cardinal numbers to1000. 3 Read and comprehend simple sentences and simple texts. 3 Read and comprehend simple sentences and simple texts. 4 Vertext Recognise basic rules of punctuation. 4 Vertext Associate verbal with visual information. 4 Vertext Apply basic rules of punctuation (e.g. use capital letters, full stops, question marks, exclamation marks). 4 Vertext Write short simple words/phrases to complete a paragraph. 4 Vertext Write short answers to simple questions. 4 Vertext Use the definite and indefinite article (a/an/the). 4				31
Talk about future plans using going to. 3 Use conjunctions (because, and, but). 3 Vie intensifiers (so, very). 3 × Follow a simple text while listening to the audio recording. 3 Vunderstand the main idea and/or basic information in short monologues or dialogues. 3 × Read and count cardinal numbers to1000. 3 × Read and comprehend simple sentences and simple texts. 3 × Read simple illustrated stories. 4 × Recognise basic rules of punctuation. 4 Vunderstand the main idea and specific information in short simple texts. 4 × Associate verbal with visual information. 4 × Vite short simple words/phrases to complete a paragraph. 4 × Write simple sentences to convey personal information. 4 × Write short answers to simple questions. 4 × Write short answers to simple questions. 4 × Use the definite and indefinite article (a/an/the). 4				32
Vise conjunctions (because, and, but). 3 Use intensifiers (so, very). 3 × Follow a simple text while listening to the audio recording. 3 Understand the main idea and/or basic information in short monologues or dialogues. 3 × Read and count cardinal numbers to1000. 3 × Read and comprehend simple sentences and simple texts. 3 × Read simple illustrated stories. 4 × Recognise basic rules of punctuation. 4 Understand the main idea and specific information in short simple texts. 4 × Associate verbal with visual information. 4 × Mrite short simple words/phrases to complete a paragraph. 4 × Write short answers to simple questions. 4 × Use the definite and indefinite article (a/an/the). 4				33
× Follow a simple text while listening to the audio recording. 3 × Understand the main idea and/or basic information in short monologues or dialogues. 3 × Read and count cardinal numbers to1000. 3 × Read and comprehend simple sentences and simple texts. 3 × Read and comprehend simple sentences and simple texts. 3 × Read simple illustrated stories. 4 × Recognise basic rules of punctuation. 4 V Understand the main idea and specific information in short simple texts. 4 × Associate verbal with visual information. 4 × Apply basic rules of punctuation (e.g. use capital letters, full stops, question marks, exclamation marks). 4 × Write short simple words/phrases to complete a paragraph. 4 × Write simple sentences to convey personal information. 4 × Write short answers to simple questions. 4 × Write short answers to simple questions. <td></td> <td></td> <td></td> <td>34</td>				34
Image: Constraint of the main idea and/or basic information in short monologues or dialogues. 3 Image: Constraint of the main idea and/or basic information in short monologues or dialogues. 3 Image: Constraint of the main idea and/or basic information in short monologues or dialogues. 3 Image: Constraint of the main idea and comprehend simple sentences and simple texts. 3 Image: Constraint of the main idea and specific information in short simple texts. 4 Image: Constraint of the main idea and specific information in short simple texts. 4 Image: Constraint of the main idea and specific information. 4 Image: Constraint of the main idea and specific information. 4 Image: Constraint of the main idea and specific information. 4 Image: Constraint of the main idea and specific information. 4 Image: Constraint of the main idea and specific information. 4 Image: Constraint of the main idea and specific information. 4 Image: Constraint of the main idea and specific information. 4 Image: Constraint of the main idea and specific information. 4 Image: Constraint of the main idea and specific information. 4 Image: Constraint of the main idea and specific information. 4 Image: Constreword of the main idea and specific informa			Use intensifiers (so, very).	35
× Read and count cardinal numbers to1000. 3 × Fead and comprehend simple sentences and simple texts. 3 × Fead and comprehend simple sentences and simple texts. 4 × Fead simple illustrated stories. 4 × Read simple illustrated stories. 4 × Vertice stand the main idea and specific information in short simple texts. 4 × Associate verbal with visual information. 4 × Apply basic rules of punctuation (e.g. use capital letters, full stops, question marks, exclamation marks). 4 × Write short simple words/phrases to complete a paragraph. 4 × Write short answers to simple questions. 4 Vertice short answers to simple questions. 4 Vertice short and indefinite article (a/an/the). 4	×		Follow a simple text while listening to the audio recording.	36
× Read and comprehend simple sentences and simple texts. 3 × Fead simple illustrated stories. 4 × Recognise basic rules of punctuation. 4 ✓ Understand the main idea and specific information in short simple texts. 4 × Associate verbal with visual information. 4 × Apply basic rules of punctuation (e.g. use capital letters, full stops, question marks, exclamation marks). 4 × Write short simple words/phrases to complete a paragraph. 4 × Write simple sentences to convey personal information. 4 ✓ Write short answers to simple questions. 4 ✓ Use the definite and indefinite article (a/an/the). 4			Understand the main idea and/or basic information in short monologues or dialogues.	37
× For a simple illustrated stories. 4 × × Recognise basic rules of punctuation. 4 × × Understand the main idea and specific information in short simple texts. 4 × × Associate verbal with visual information. 4 × × Write short simple words/phrases to complete a paragraph. 4 × Write simple sentences to convey personal information. 4 × Write short answers to simple questions. 4 × Use the definite and indefinite article (a/an/the). 4	×		Read and count cardinal numbers to1000.	38
Understand the main idea and specific information in short simple texts. 4 Associate verbal with visual information. 4 × Apply basic rules of punctuation (e.g. use capital letters, full stops, question marks, exclamation marks). 4 × Write short simple words/phrases to complete a paragraph. 4 × Write simple sentences to convey personal information. 4 Vite short answers to simple questions. 4 Use the definite and indefinite article (a/an/the). 4			Read and comprehend simple sentences and simple texts.	39
Understand the main idea and specific information in short simple texts. 4 Associate verbal with visual information. 4 × Apply basic rules of punctuation (e.g. use capital letters, full stops, question marks, exclamation marks). 4 × Write short simple words/phrases to complete a paragraph. 4 × Write simple sentences to convey personal information. 4 Vite short answers to simple questions. 4 Use the definite and indefinite article (a/an/the). 4	×	ding		40
Understand the main idea and specific information in short simple texts. 4 Associate verbal with visual information. 4 × Apply basic rules of punctuation (e.g. use capital letters, full stops, question marks, exclamation marks). 4 × Write short simple words/phrases to complete a paragraph. 4 × Write simple sentences to convey personal information. 4 Vite short answers to simple questions. 4 Use the definite and indefinite article (a/an/the). 4	×	Read	Recognise basic rules of punctuation.	41
× Apply basic rules of punctuation (e.g. use capital letters, full stops, question marks, exclamation marks). 4 × Write short simple words/phrases to complete a paragraph. 4 × Write simple sentences to convey personal information. 4 Write short answers to simple questions. 4 Use the definite and indefinite article (a/an/the). 4				42
× Write short simple words/phrases to complete a paragraph. 4 × Write simple sentences to convey personal information. 4 Write short answers to simple questions. 4 Use the definite and indefinite article (a/an/the). 4				43
× % Write simple sentences to convey personal information. 4 Write short answers to simple questions. 4 Use the definite and indefinite article (a/an/the). 4	×			44
Use the definite and indefinite article (a/an/the).				45
Use the definite and indefinite article (a/an/the).	×	itin£		46
·	• X	Wr		47
Link ideas with <i>and</i> , <i>then</i> .			Use the definite and indefinite article (a/an/the).	48

7/6 في نهاية العام سيكون الطلاب قادرين على:

۲

مالت التعليم Ministry of Education 2022 - 1444

۲

We Can! Workbook 3

We Can! Copyright © 2009 by McGraw-Hill Education Adaptation Copyright © 2023 by McGraw-Hill Education (UK) Limited Published by arrangement with McGraw Hill LLC ALL RIGHTS RESERVED. NO PART OF THIS BOOK MAY BE REPRODUCED OR TRANSMITTED IN ANY

FORM OR BY ANY MEANS, ELECTRONIC OR MECHANICAL, INCLUDING PHOTOCOPYING, RECORDING OR BY INFORMATION STORAGE AND RETRIEVAL SYSTEMS, WITHOUT PERMISSION IN WRITING FROM MCGRAW HILL.

 (\mathbf{r})

ISBN: 9781398928206

Series consultant: Mayumi Tabuchi

Project manager: Judy MacDonald, Development editor: Steve Longworth, Editor: Anne Tseng Production manager: Alfonso Reyes, Designers: Peter Shaw and Kate Vandestadt

© 2023. Exclusive rights by McGraw-Hill Education (UK) Limited for manufacture and export. This book cannot be re-exported from the country to which it is sold by McGraw-Hill Education (UK) Limited.

Photo Credits

WB: 141 (tr)©Ali Alawartani/Shutterstock; 143 (tr)©Ken Karp/McGraw-Hill Education, (cr)©Tetra Images/Alamy Stock Photo; 145 (2)©Tatweer Co. for Educational Services; 147 (1)©Eric Isselee/Shutterstock, (2)©Andrea Izzotti/Shutterstock, (3)©Eric Isselee/Shutterstock, (4)©Monika Wieland Shields/Shutterstock, (5)©U.S. Fish & Wildlife Service/Joel Garlich-Miller, (6)©Andrea Izzotti/Shutterstock, (7)©Corbis/Alamy Stock Photo, (8)©Pixtal/age fotostock; 150 (1)©Ian Cartwright/Getty Images, (2)©Comstock/Getty Images, (3)©Kevin Schafer/Alamy Stock Photo, (4)© Rafael Ben-Ari/Alamy Stock Photo, (5)©Rich Carey/Shutterstock, (6)©Richard Carey/Alamy Stock Photo; 155 (t)©NotarYES/Shutterstock, (c)© Image Source, all rights reserved.; 156 (1)©FStop Images GmbH/Shutterstock, (2)©Mikael Damkier/Shutterstock, (3)©Purestock/SuperStock, (4)©Pirita/ Shutterstock, (5)©Salienko Evgenii/Shutterstock, (6)©DreamPictures/Jensen Walker/Blend Images LLC, (7)©Joggie Botma/Alamy Stock Photo, (8)©sergemi/Shutterstock, (9)©svetlanasf/123RF, (10)©Ververidis Vasilis/Shutterstock; 158 (2)©Tatweer Co. for Educational Services 159 (1) Cindex Stock Imagery/Alamy, (2) Conotec/Glow Images, (3) Cestherpoon/123RF, (4) Lew Robertson/Flame/Corbis/Getty Images; 161 (tl)©McGraw-Hill Education; 163 (tr)©Pixel-Shot/Shutterstock, (cr)©timquo/Shutterstock; 178 (br)©Corbis/Alamy Stock Photo, (1)©LAMB/Alamy Stock Photo, (2)©Talvi/Shutterstock, (3)©Jupiterimages/Media Bakery, (4)©jamesteohart/Shutterstock, (6)©Winston Link/Alamy Stock Photo, (7)©Science Photo Library/Alamy Stock Photo, (8)©MarcoFood/Shutterstock, (9)©PhotoAlto sas/Alamy Stock Photo, (10)©Pixtal/age fotostock, (11)©Brain light/Alamy, (12)©NAN/Alamy Stock Photo; 182 (1)©Fotoinfot/Shutterstock, (2)©Image Source/Jon Feingersh Photo, (3)©Tatweer Co. for Educational Services, (4) Con Tanasiuk/Getty Images, (5) Carlos Santa Maria/carlosphotos/123RF; 184 (1) Ebtikar/Shutterstock, (2) Tatweer Co. for Educational Services, (3)©Ahmad Ihsan/Shutterstock, (4)©Tatweer Co. for Educational Services, 190 (I-r, t-b)©Tatweer Co. for Educational Services, (2)©Master1305/Shutterstock, (3)©Ken Karp/McGraw-Hill Education, (5)©Hi Brow Arabia/Alamy Stock Photo, (6)©Rom rodphoto/Shutterstock, (7)©Kuznetsov Alexey/Shutterstock, (8)©krsmanovic/Shutterstock; 193 (I-r, t-b)©De Visu/Shutterstock, (2)©Crystal Eye Studio/Shutterstock, (3)©prykhodov/123RF, (4)©wandee007/123RF, (5)©Sergey Novikov/Shutterstock, (6)©William Berry/Shutterstock; 199 (t-b)©Kutlayev Dmitry/Shutterstock, (2)©Jon Schulte/Shutterstock, (3)©Zhax/Shutterstock, (4)©Thitiwat.Day/Shutterstock; 201 (1)©Tatweer Co. for Educational Services, (2)©Kletr/Shutterstock, (4)©Zurijeta/Shutterstock; 202 (cr)©lan Cramman/Shutterstock; 209 (I-r)©Chalintra.B/Shutterstock, (2)©Mega Pixel/Shutterstock, (3)©Jukov studio/Shutterstock, (4)©Alex Kh/Shutterstock, (5)©Maffi/Shutterstock; 216 (1)©BestPhoto-Plus/Shutterstock, (2)@maxim ibragimov/Shutterstock, (3)@VaLiza/Shutterstock, (4)@Africa Studio/Shutterstock; 217 (1)@Aleksandr Kurganov/ Shutterstock, (2)©Anna Azimi/Shutterstock, (3)©blue-sea.cz/Shutterstock, (4)©bestfotostudio/123RF, (5)©luliia Syrotina/Shutterstock; 221 (I-r, t-b)©sommai damrongpanich/Shutterstock, (2)©LightField Studios/Shutterstock, (3)©VIVIAN NG/Shutterstock, (4)©George Rudy/Shutterstock, (5)©Calin Stan/Shutterstock, (6)©Bildagentur Zoonar GmbH/Shutterstock; 222 (r)©lvonne Wierink/Shutterstock; 225 (I-r, t-b)©Daniel_Santos/ Shutterstock, (2)©stuar/Shutterstock, (3)©Volodymyr Burdiak/Shutterstock, (4)©Sofiaworld/Shutterstock, (5)©Aha-Soft/Shutterstock, (6)©Eric Isselee/Shutterstock, (7)©Laborant/Shutterstock, (8)©Amith Nag/Shutterstock; **226** (Add placement by hand)©NCortinhal/Shutterstock, (1)©veronchick_84/Shutterstock, (2)©Standard Studio/Shutterstock, (3)©VECTORWORKS_ENTERPRISE/Shutterstock, (4)©Arcady/Shutterstock, (5)©Top Vector Studio/Shutterstock, (6)©Walther S/Shutterstock, (7)©Designer things/Shutterstock, (8)©AveNa/Shutterstock, (9)©Paul Brennan/ Shutterstock, (10)©astudio/Shutterstock, (11)©Patricia Marroquin/Shutterstock, (12)©Scott Latham/Shutterstock, (13)©Kavee Vivii/Shutterstock, (14)©Rob Wilson/Shutterstock, (15)©Ken Wolter/Shutterstock; 227 (t-b)©TEA OOR/Shutterstock, (2)©Tero Hakala/Shutterstock, (3)©Artur Didyk/ Shutterstock; 229 (1)©Tunde Gaspar/Shutterstock, (2)©MikeDotta/Shutterstock, (3)©alsanger abdullah H/Shutterstock, (4)©Nesrudheen Matathoor/Shutterstock, (5)©Zhukov Oleg/Shutterstock, (6)©geogif/Shutterstock; 231 (cr)©Digital Archive Japan/Alamy Stock Photo; 234 (tr)©Crystal Eye Studio/Shutterstock.



<u>میارتا wigh</u> mheducation.com Ministry of Education 2022 - 1444

 $(\mathbf{\Phi})$



وزارق التعطيم Ministry of Education 2022 - 1444

۲



۲

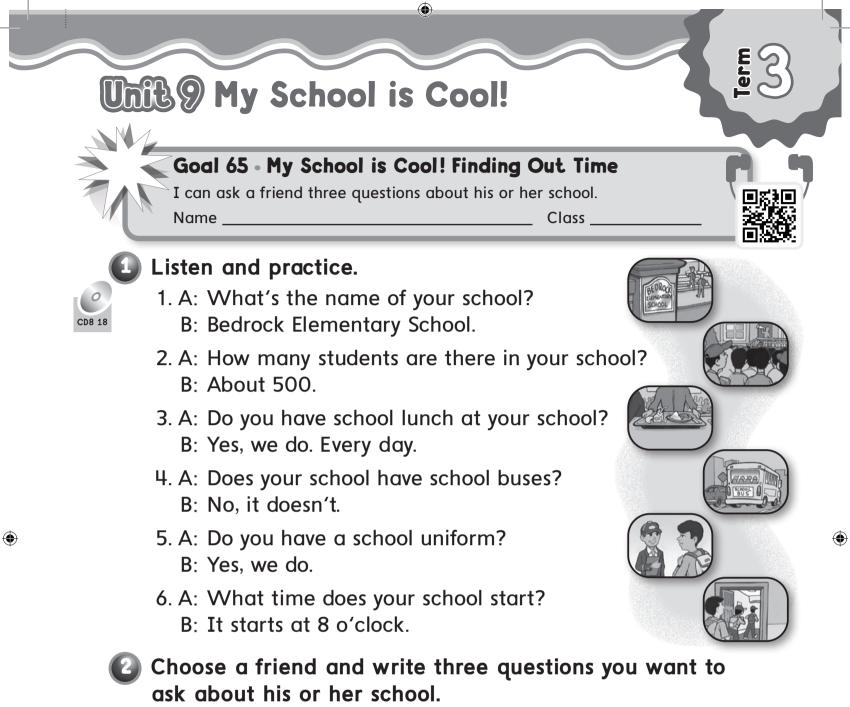


Workbook

Term 1		
Unit 1	It's Nice to Meet You!	139
Unit 2	Sea Animals	147
Unit 3	Sports and Activities	155
Unit 4	Chores	163
Term 2		
Unit 5	Yesterday and Today	171
Unit 6	Jobs	179
Unit 7	Fun on the Weekend	187
Unit 8	Life's Ups and Downs	195
Term 3		
Unit 9	My School is Cool!	203
Unit 10	A Healthy Life	211
Unit 11	Hanging Out in Town	219
Unit 12	My Dream Vacation	227

وزارة التعطيم Ministry of Education 2022 - 1444

۲

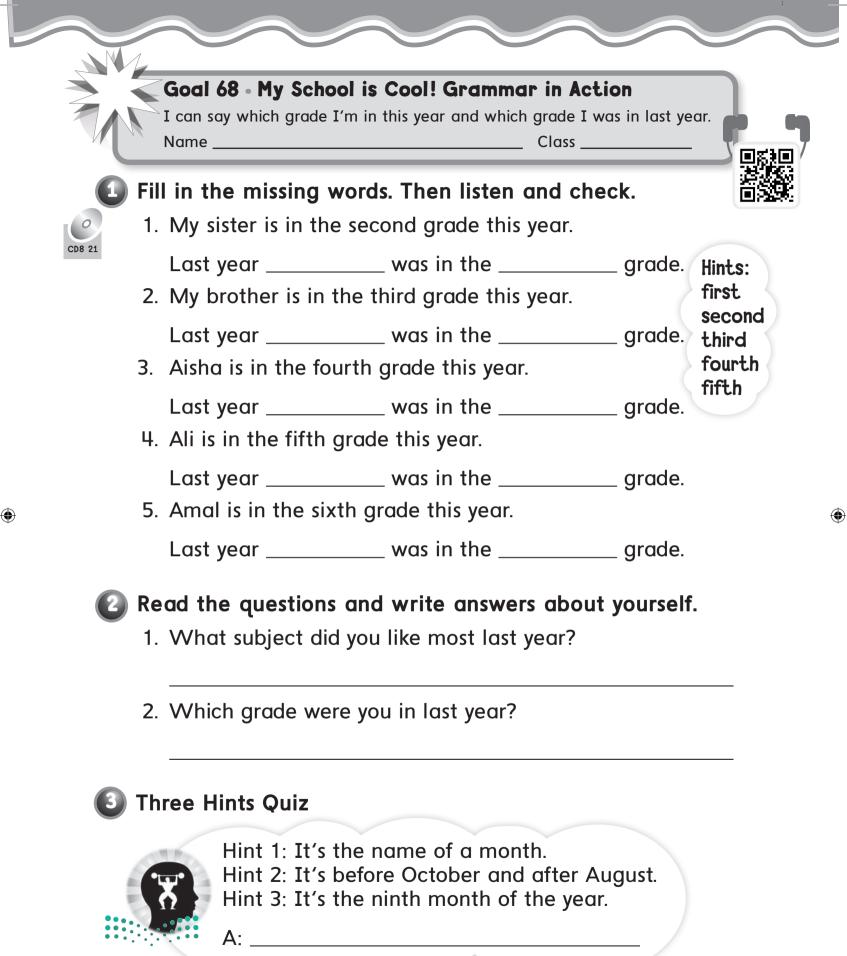


1	
2	
3	
3 Three	Hints Quiz
	Hint 1: It's a type of clothing. Hint 2: You wear it to school. Hint 3: Parts of it are: jackets, trousers, or skirts.
مزارة التعليم Ministru of Education	A: 202

Ministry of Educati 2022 – 1444

	Goal 66 • My School is Cool! Finding Out Time
	Name Class 🖬
L	isten and write about Jasmine's school.
CD8 19	Hi! Let me introduce my school.
	The name of my school is
	There are about students in my school.
,	We school lunch at our school.
	Our school a school bus.
	Our school starts at
2 V	Vrite about your school.
1	. My English teacher is Mrs. / Miss / Mr
2	. The best place in our school is
	Hints: our classroom, the hall, the school yard, the library
Э	8. My best friend at school is
	8. My best friend at school is A. My favorite school subject is
Ч	•
Ч	. My favorite school subject is

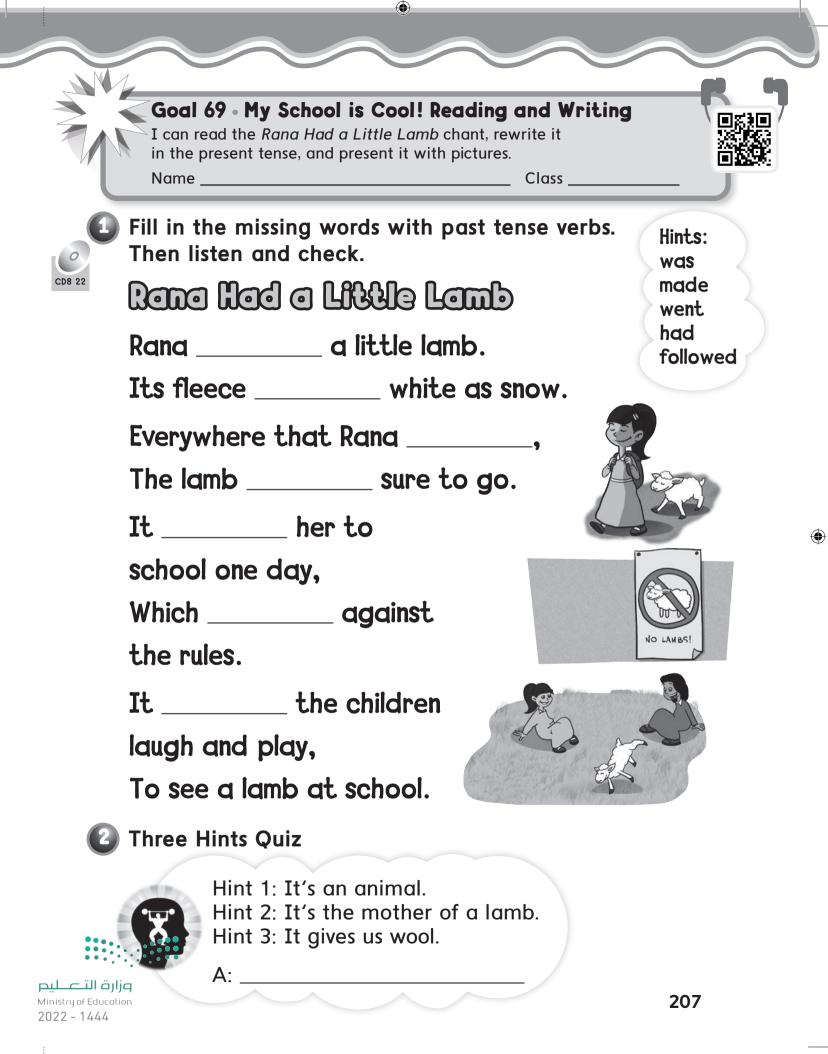
Ic	oal 67 • My School is Cool! Gramma can talk about my favorite subject this year an	d last year.
CDB 20 This Last This	en and fill in the missing words. year Amal likes year she liked year Hashim likes year he liked	
My Thi Last	te about yourself. favorite subjects is year t year ur family trip	Hints: math, PE, science, English, social studies, history, art, language (Arabic, English, French, etc.)
La	e Hints Quiz Hint 1: It's a subject. Hint 2: Sometimes you draw.	
میاردتا قرازم Ministry of Education 2022 - 1444	Hint 3: Sometimes you use col	

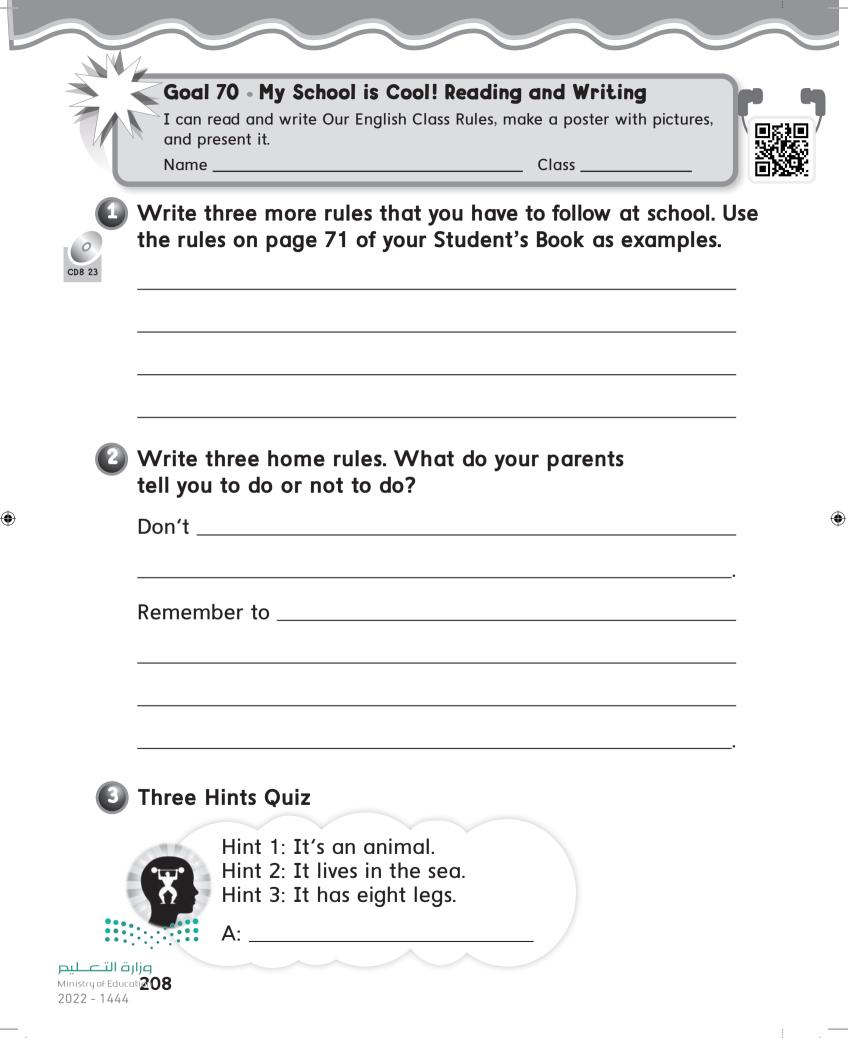


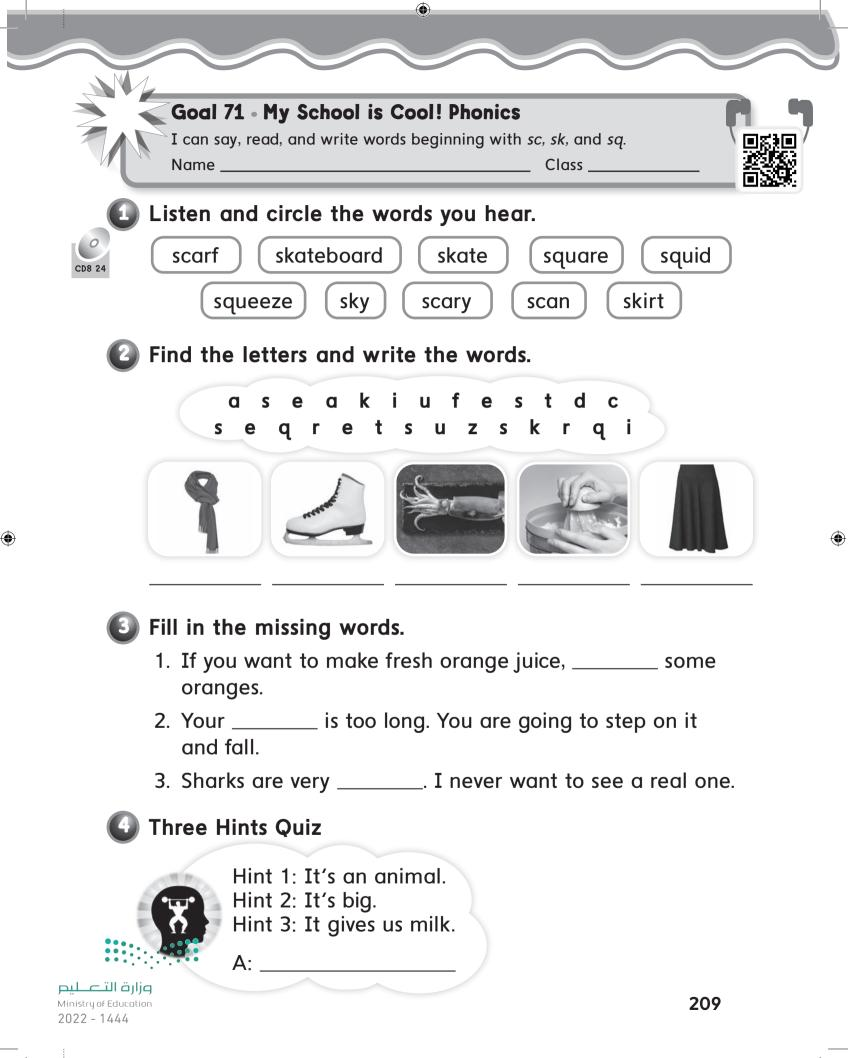
()

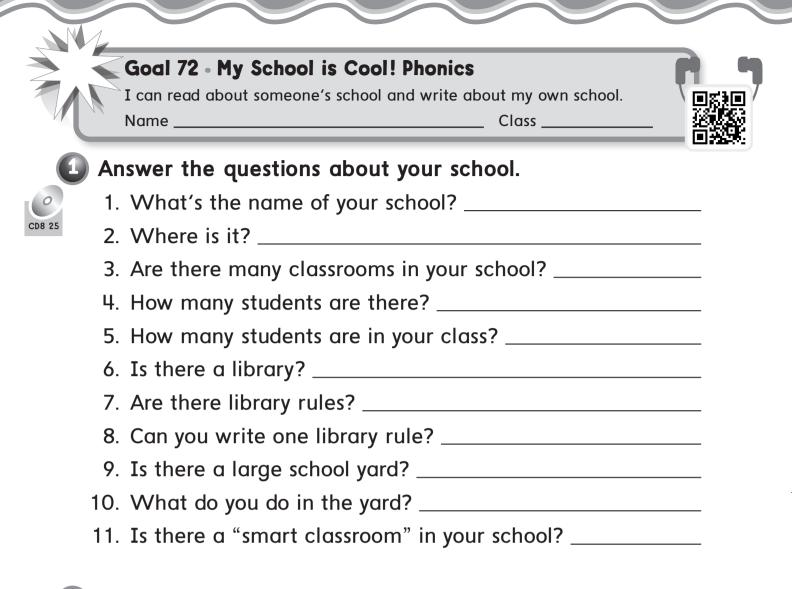
۲

مال حتال قرار م Ministry of Educati 2022 - 1444









Write three questions to ask your brother or sister about his/her school.

Three Hints Quiz

A:

Hint 1: It's a room.

Hint 2: There are many books.

Hint 3: You go there to read or study.



ملاحتا قازم Ministry of Educati 2022 - 1444

(�)

Unit 10 A Healthy Life

Goal 73 • A Healthy Life: Finding Out Time

I can say two things I should or shouldn't do to live a healthy life.
Name _____ Class _____

1.


3.

۲

Listen and match with the pictures.

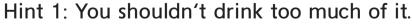
- 1. What should you do to live a healthy life?
 - A: I should get up early. ____
 - B: I should go to bed early.
- 2. What should you do to live a healthy life?
 - C: I shouldn't eat junk food. ____
 - D: I shouldn't play too many computer games.
- 3. What should you do to live a healthy life? 5.
 - E: I shouldn't watch too much TV. ____
 - F: I should do some exercise. ____

Write two things you should do and two things you shouldn't do to live a healthy life.



Three Hints Quiz

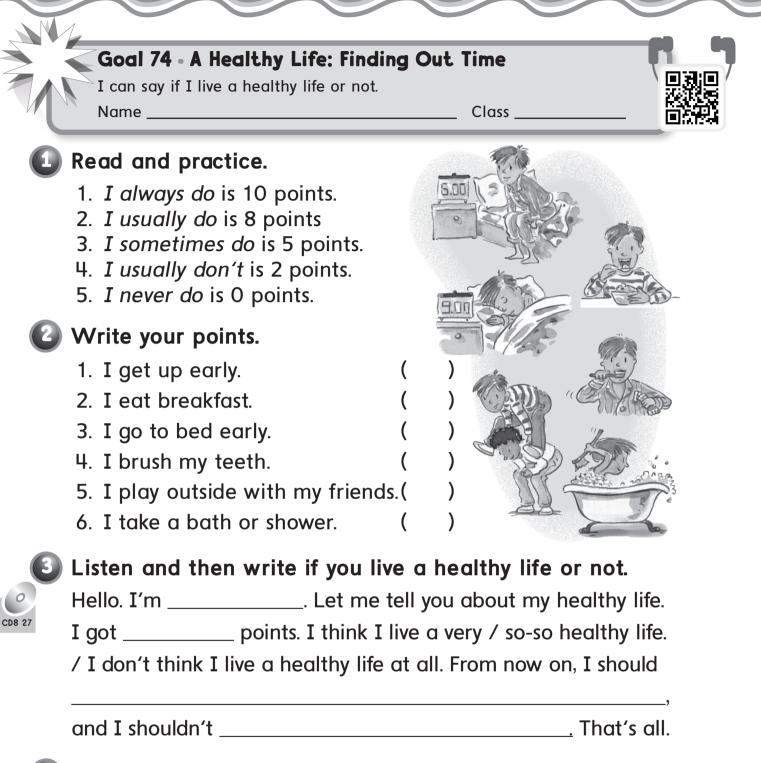
A:_____



- Hint 2: It tastes sweet, like candy.
- Hint 3: It usually has bubbles in it.

وزارق التعطيم Ministry of Education 2022 - 1444

 $(\mathbf{\Phi})$





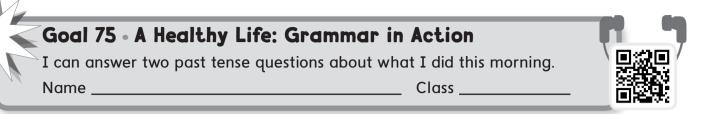
A:



- Hint 2: You use it in cakes and other dishes.
- Hint 3: It's hard on the outside but it breaks easily.

مال حتال قرار م Ministry of Educati 2022 - 1444

 $(\mathbf{ }$






 (\bullet)

Listen and check (\checkmark) the correct box.

- Did you get up early this morning?
 Yes, I got up early this morning.
 No, I didn't get up early this morning.
- Did you drink milk this morning?
 Yes, I drank milk this morning.
 No, I didn't drink milk this morning.
- Did you eat breakfast this morning?
 Yes, I ate breakfast this morning.
 No, I didn't eat breakfast this morning.
- 4. Did you brush your teeth this morning?Yes, I brushed my teeth this morning.No, I didn't brush my teeth this morning.

Hint 2: The color is brown.



Write two sentences about what you did this morning.

Hint 1: It's a drink made from leaves.

۲

Hint 3: Some people drink it with milk and sugar.

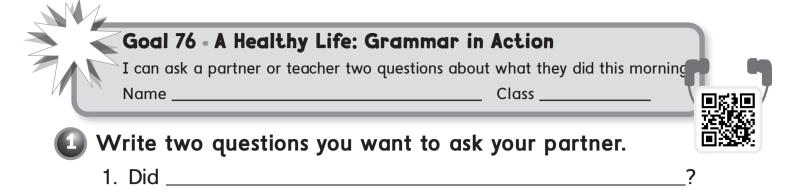
- 1. _____
- 2. _____

Three Hints Quiz

A:



وزارق التعطيم Ministry of Education 2022 - 1444



2. Did _____



Listen and fill in the chart.

Present	Past	Present	Past
1.	played	2. get up	
3. talk		4.	ate
5.	brushed	6. do	
7. watch		8.	went to bed
9. drink		10. cook	



 (\bullet)

Read and match with the pictures.

- 1. I didn't get up early this morning.
- 2. I didn't eat breakfast this morning.
- 3. I didn't go to bed early.
- 4. I didn't watch TV at all last night.

Hint 1: It's a greeting.

Hint 2: You usually say it at night.

Hint 3: You say it before you go to bed.




Three Hints Quiz

A:



وزارة التعطيص Ministry of Educati 2022 - 1444

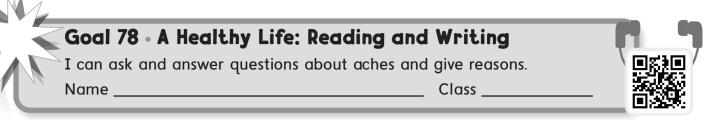


?



۲

 (\bullet)





۲

Listen and match parts A and B.

Α	BECAUSE	В
He has a headache	because	she has a bad cold.
He has a stomachache	because	he ate a whole pizza by himself.
She has a toothache		I went to sleep very late last night.
She has an earache		he watched DVDs until very late last night.
I'm very tired		she never goes to the dentist.

Write and say what each person should or shouldn't do.

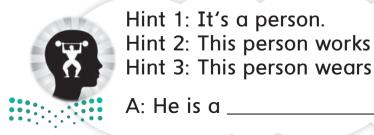
1. He has a headache. He should wear glasses.

2. _____

Hint 1: It's a person.

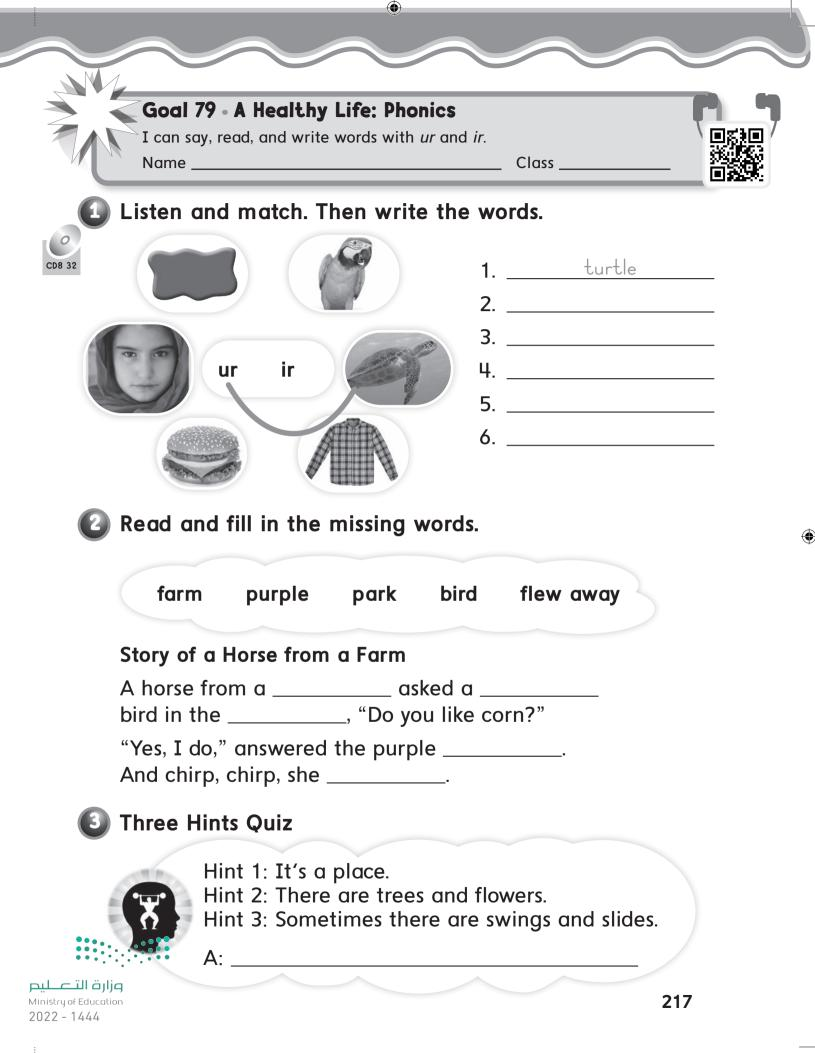
- 3. _____
- 4<u>.</u>

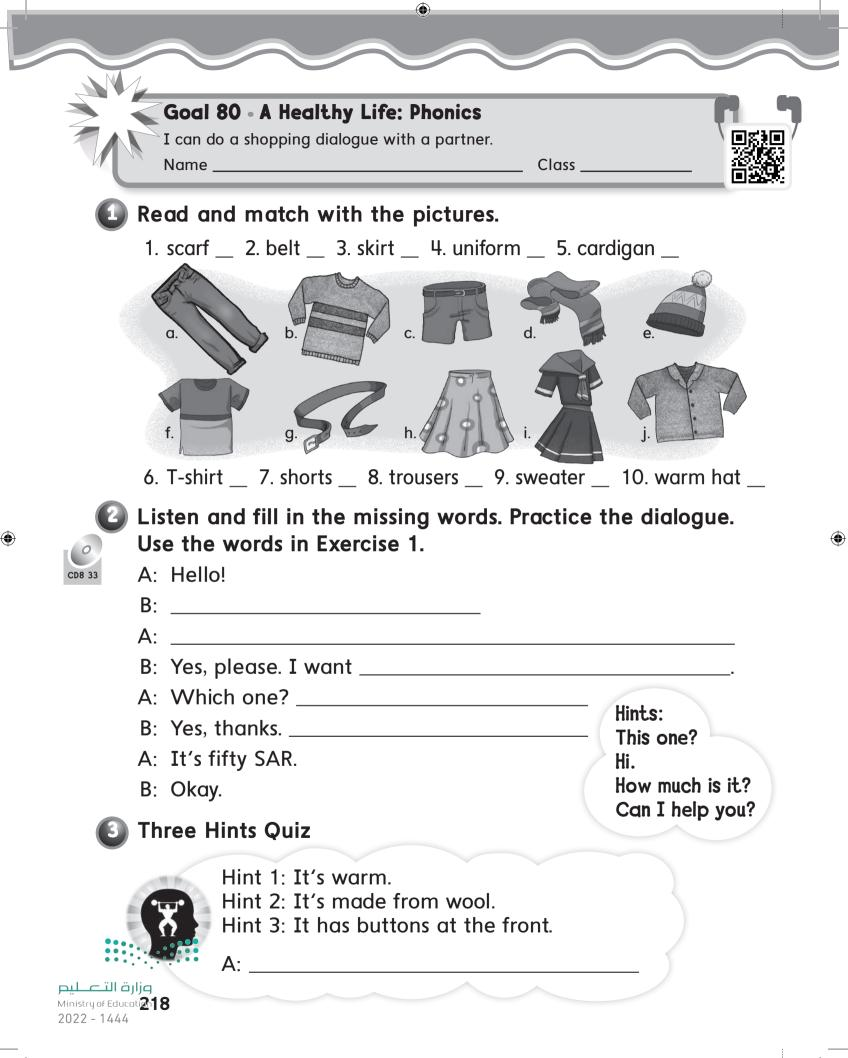
Three Hints Quiz

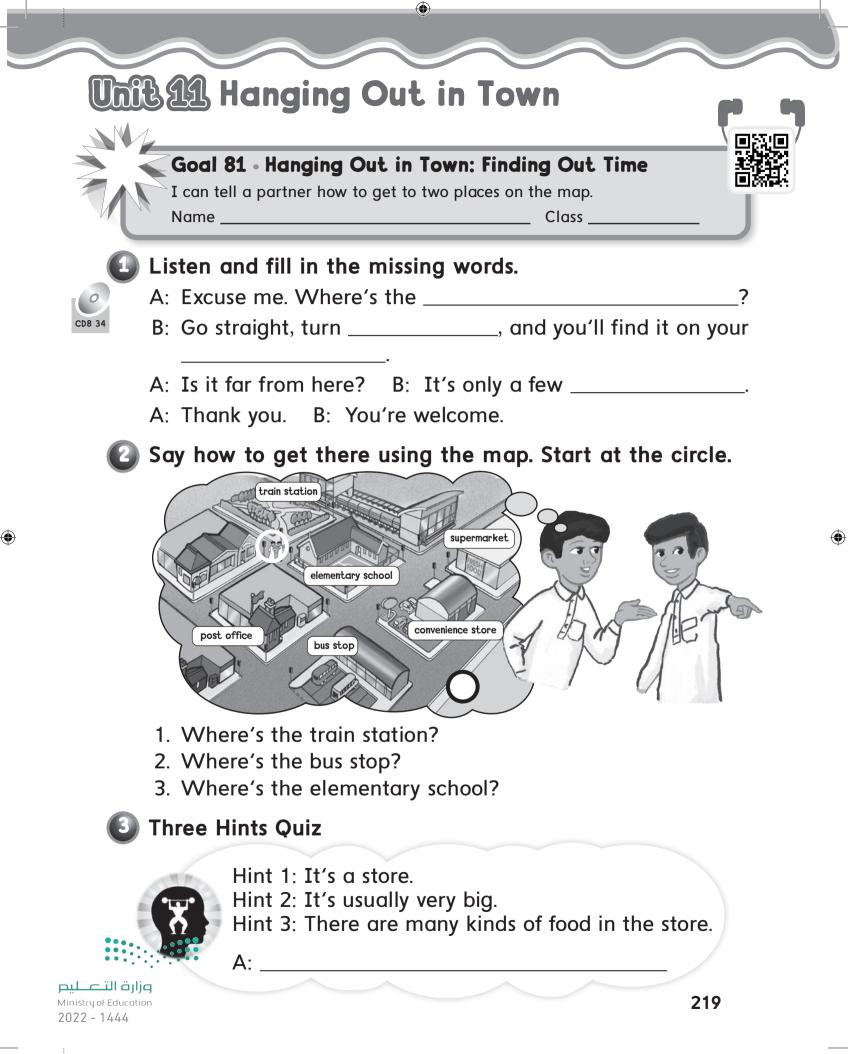


وزارة التعطيص Ministry of Education 6 2022 - 1444

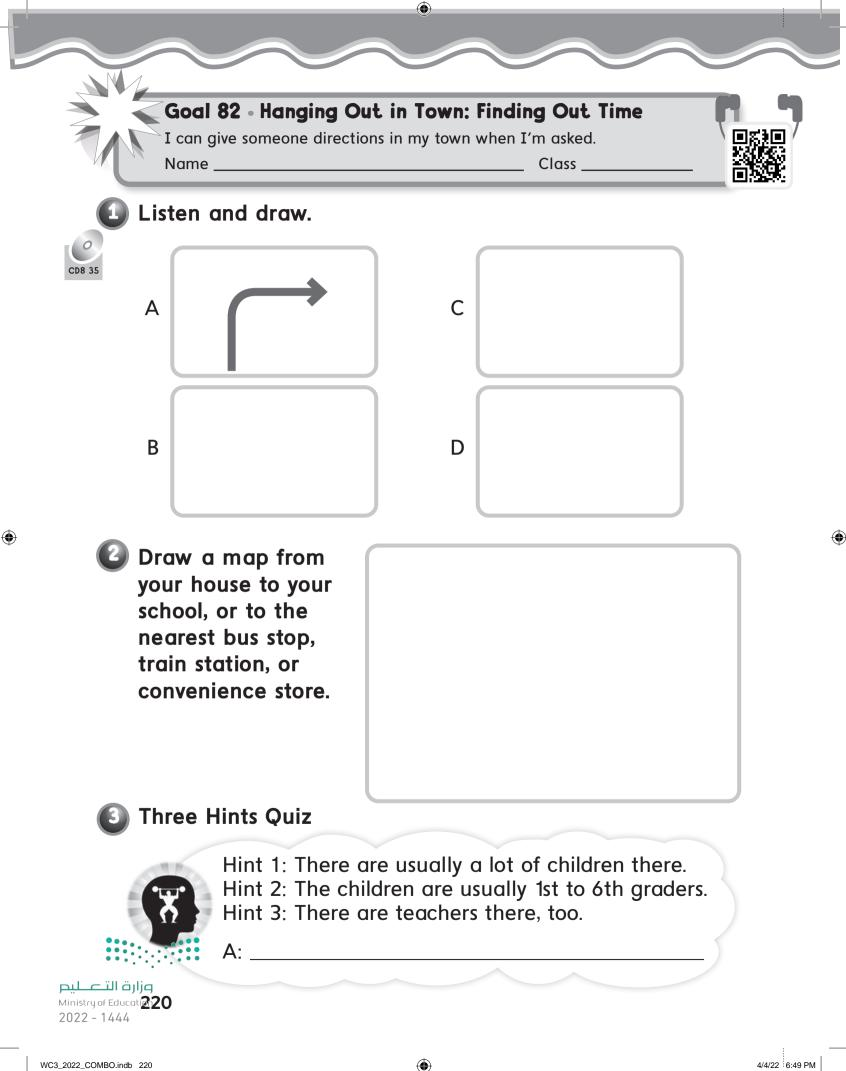
Hint 2: This person works in the hospital. Hint 3: This person wears a white coat.

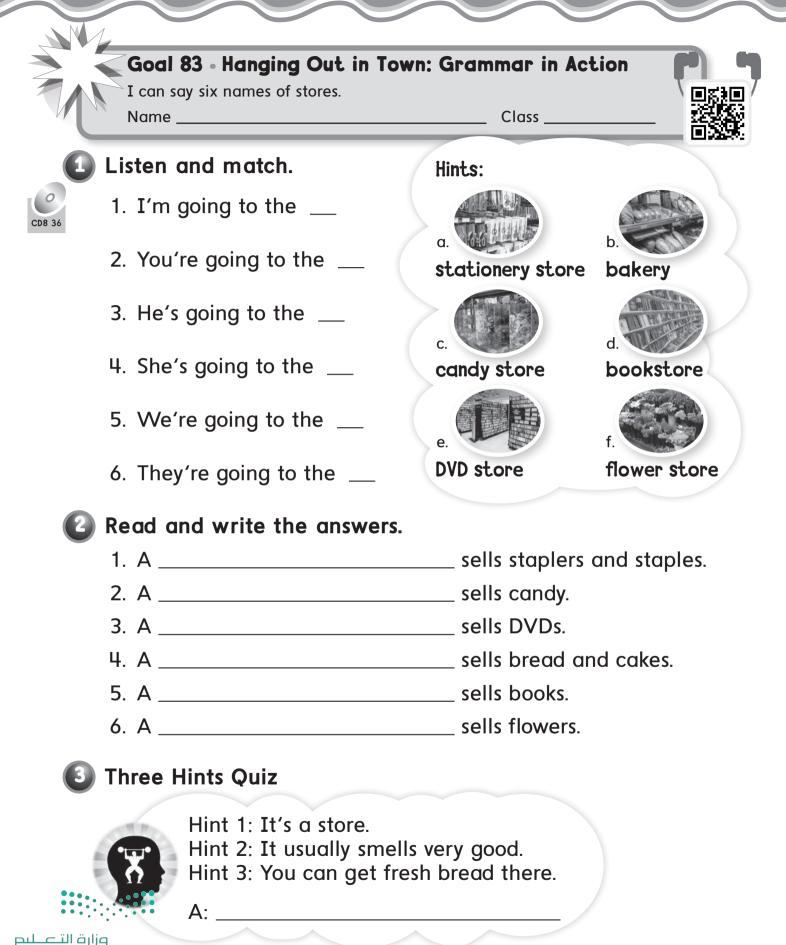






()





۲

مرار م الحصلية Ministry of Education 2022 - 1444

 (\bullet)



()

Goal 85 • Hanging Out in Town: Reading and Writing
I can read and chant the *There Was a Little Green House* chant.
Name ______ Class _____

۲



Listen and practice.
There Was a little green house,
And in the little green house,
There was a little brown house,
And in the little brown house,
There was a little yellow house,
And in the little yellow house,
There was a little white house,
There was a little white house,
There was a little red heart.

Hint 1: Everyone has one.

Hint 2: We can't live without it.

Hint 3: It moves blood around your body.

۲

Change colors and say the chant.

silver, gold, black, beige, dark green, light orange, gray, bright pink

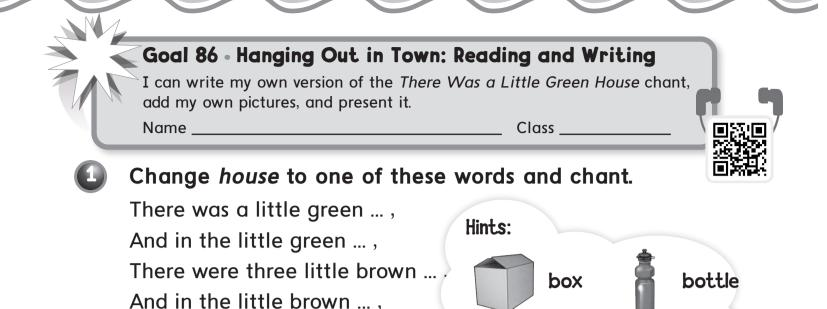


A:



وزارق التعطيم Ministry of Education 2022 – 1444

CD8 38



fish

doll

book

letter

۲



 (\bullet)

Listen and fill in the missing words.

- 1. There's a _____ near my house.
- 3. There was a ______ near our school when I was little.

There were little yellow ...,

And in the little yellow ...,

There were little white

And in the little white ...,

There were little red

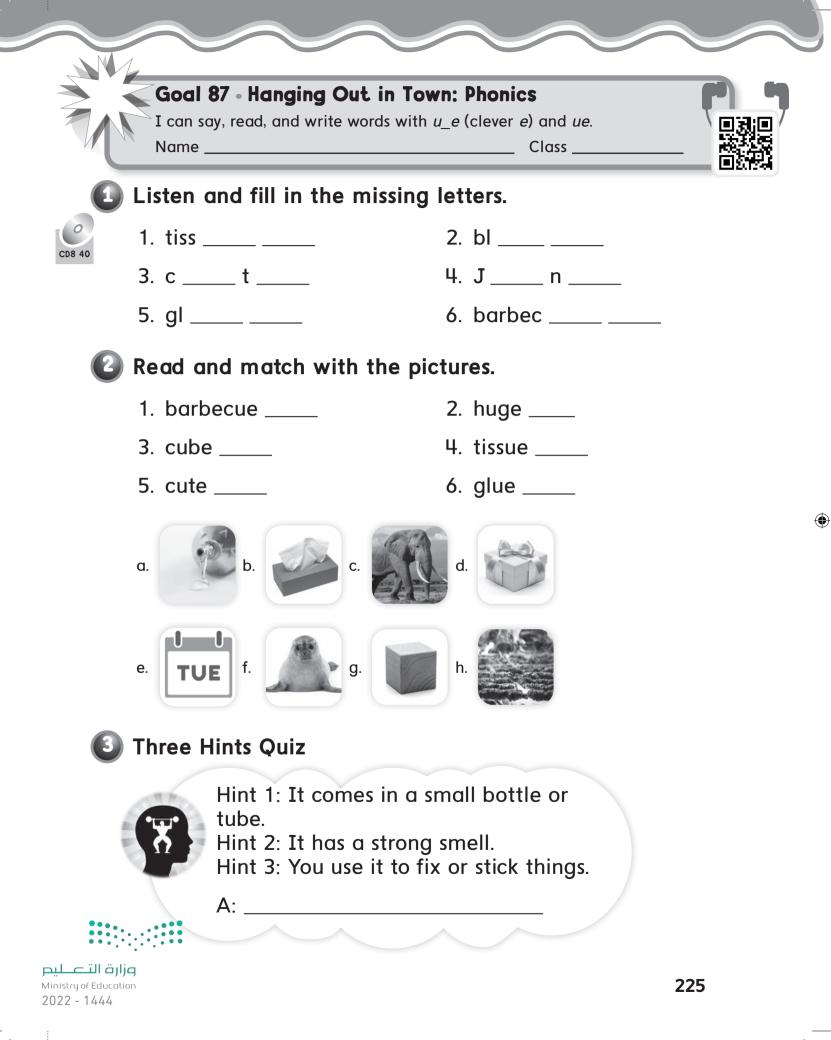
Three Hints Quiz

A:

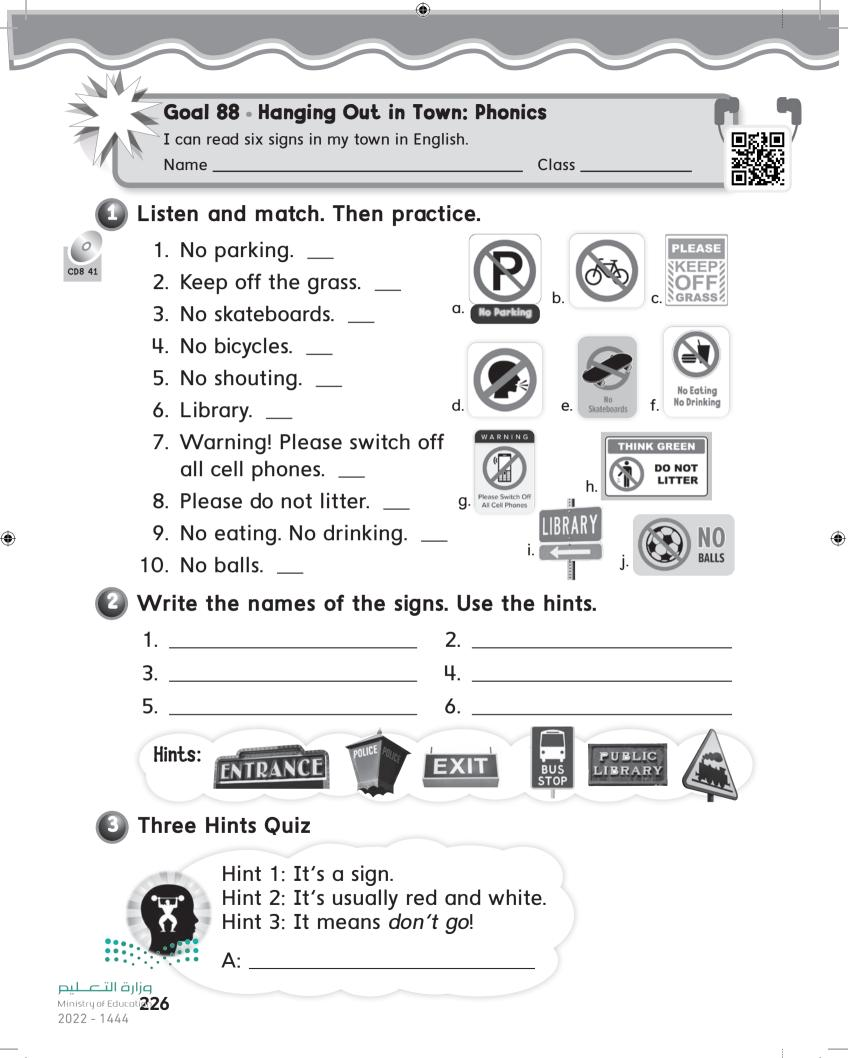


Hint 1: It's an animal with big jaws and sharp teeth. Hint 2: It's usually very big. Hint 3: It lives in water.

مال من التعاليم Ministry of Educati 2022 - 1444



۲



Unit 12 My Dream Vacation

Goal 89 • My Dream Vacation: Finding Out Time

۲

I can say where I'm going, how long it takes, and what I'm going to do on a trip.

Name _

Class .



 (\bullet)

Listen and practice.

- 1. I'm going to Makkah. It takes about four hours to get there. I'm going sightseeing.
- 2. I'm going to Sydney. It takes about sixteen hours to get there. I'm going sailing.
- 3. I'm going to Vancouver. It takes about fifteen hours to get there. I'm going snowboarding.
- Make two travel plans, write, and say them.

Place:

Time it takes: 2 hours, 3 hours, 4 hours, 5 hours, 6 hours, 7 hours, 8 hours, 9 hours, 10 hours, 12 hours, 15 hours, 16 hours

Things to do: camping, sightseeing, fishing, sailing, skiing, diving, walking, shopping, snowboarding

Plan 1. _____

Plan 2. _

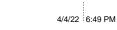
Famous Places Quiz Circle the correct city.



- A: The Eiffel Tower is in ... London / Paris / Durban.
- B: The Burj Khalifa is in ... Berlin / Dubai / Cairo.
- C: The Kingdom Tower is in ... Sydney / Riyadh / Dammam.

وزارق التعطيم Ministry of Education 2022 – 1444

وزارة التعطيم Ministry of Educati 228 2022 - 1444



B: Beef and rice, please. A: Here you go. B: Thank you. A: You're welcome. You are on an airplane. Write your answers. Hints: 1. What would you like to drink? orange juice, apple juice, 2. What would you like to eat? water, cola beef, fish, noodles, rice 3. What are you going to drink after dinner? tea, coffee, juice, green tea Missing Color Word Quiz A: I'd like some _____ juice please. B: I'd like some ______ tea please. C: When you see a _____ light, you should stop.

Listen and practice the A part. Then listen again and practice the B part.

۲

Goal 90 - My Dream Vacation: Finding Out Time

I can do a dialogue between a flight attendant and a customer with

- A: Good evening. What would you like to eat?
- B: Hi. What do you have?

a partner.

Name ___

A: Beef or fish? Noodles or rice?

Class



(�)

Goal 91 • My Dream Vacation: Grammar in Action

۲

I can chant the *Going To + Verb* chant. Name

Class _



Listen and match with the pictures.

- 1. I'm going to visit the city of Abha in Asir. ____
- 2. You're going to watch camel races in Riyadh. ____
- 3. He's going to visit the Children's Art ^{d.} Show at the Kingdom Tower. ____
- 4. She's going to shop in Dubai. ____
- 5. We're going to go rock climbing in the Wadi Rum Reserve in Jordan. _



С

Hints:

Grandma

before

229

eat

6. They're going to eat traditional dishes in Lebanon. _

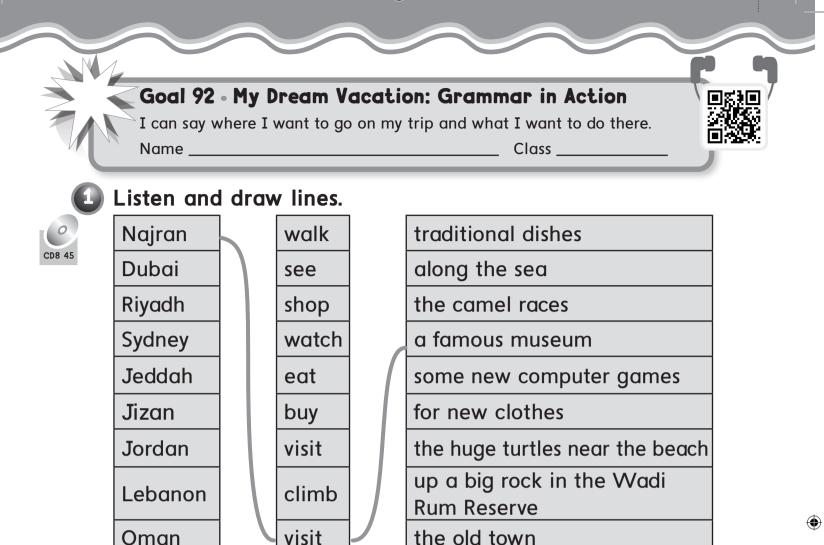
Read and fill in the missing words.

- 1. Little Red Riding Hood is going to visit _____
- The big bad wolf is going to Grandma's house ______ Little Red Riding Hood.
- 3. The wolf is going to try and _____ Little Red Riding Hood.

Opposites Quiz

- A: What's the opposite of *up*?
 - B: What's the opposite of *open*? _____
 - C: What's the opposite of *hello*?

وزارق التعطيم Ministry of Education 2022 – 1444



Write two places you want to go to on your trip and what you want to do there.

A: It's white. You ski on it.

B: It's blue. You surf on it.

1.	
2.	

Fact File Quiz

Oman

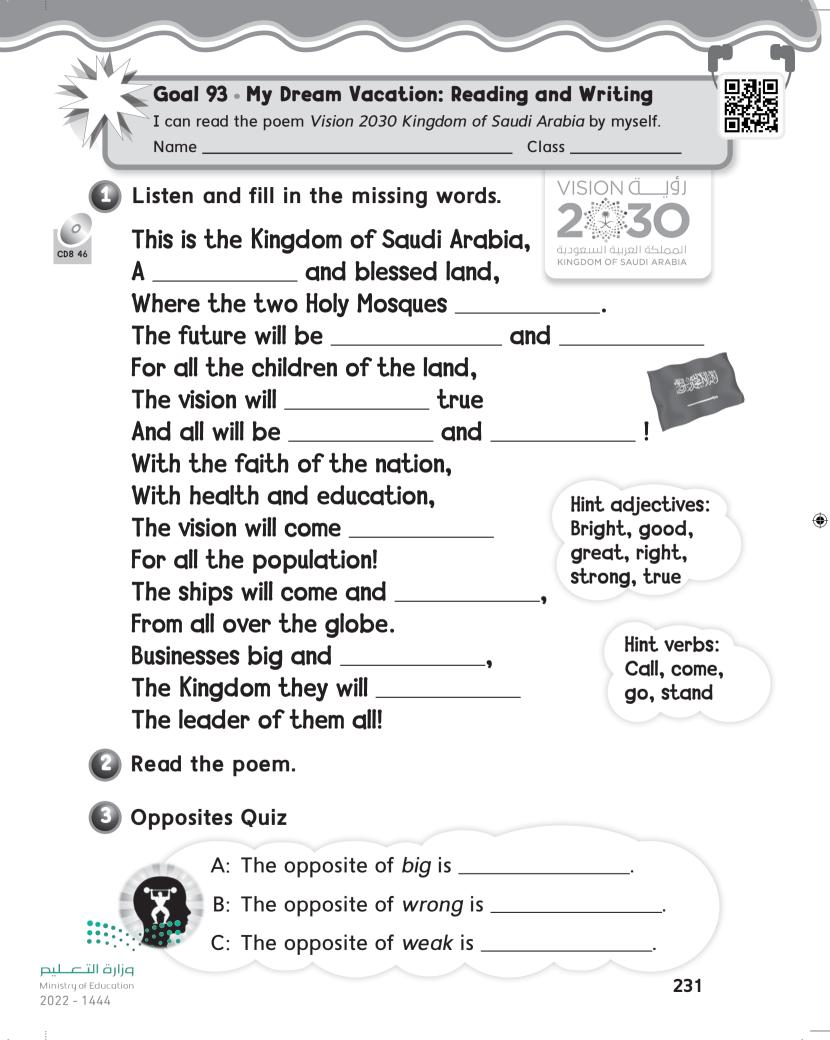


وزارة التعطيم Ministry of Educati 230 2022 - 1444

۲

۲

C: It's an animal. It says "Quack!"_



۲

(�)



Goal 95 • My Dream Vacation: Phonics

I can read different words by myself and use too or enough to say if something is the right or wrong size, price, etc.

۲

Name _____ Class __

Listen, find, and circle.

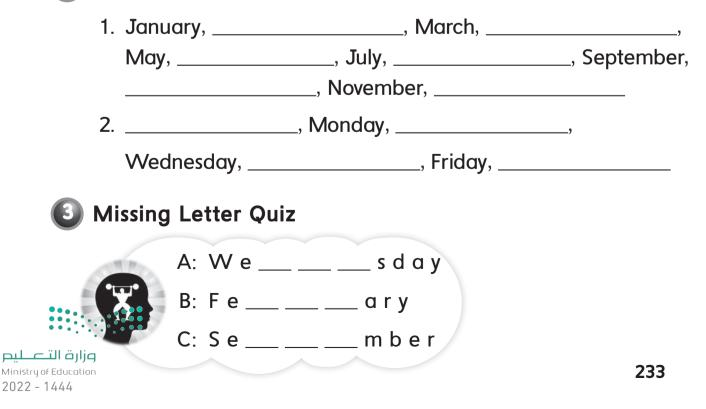
1. Sounds and Letters	2. Days
beautiful, clouds, seas, enough, interesting, silently, white, shining, barbecue, laughing, photo, square, scarf, squid	Sunday, Monday, Tuesday, Wednesday, Thursday, Friday, Saturday
3. Months	4. Pronouns
January, February, March, April, May, June, July, August, September, October, November, December	I, you, he, she, we, they mine, yours, his, hers, ours, theirs me, you, him, her, us, them



۲

CD8 48

Write the missing words.



 $(\mathbf{ })$

∎⊈≩∎

